State of Mississippi Form MBR-1 (2015)

BUDGET REQUEST FOR FISCAL YEAR ENDING JUNE 30, 2018

AGENCY ADDR	J. R. Lynch Street ESS			CHIEF EXECUTIVE OFFICER		
	Actual Expenses	Estimated Expenses	Requested For	Requested Over/(
	June 30,2016	June 30,2017	June 30,2018		DEDGEN	
A. PERSONAL SERVICES 1. Salaries, Wages & Fringe Benefits (Base)	484,625	464,297	464,297	AMOUNT	PERCENT	
	404,023	+0+,277	+0+,277			
a. Additional Compensation		-				
b. Proposed Vacancy Rate (Dollar Amount)						
c. Per Diem Total Salaries, Wages & Fringe Benefits	484,625	464,297	464,297			
2. Travel	404,025					
a. Travel & Subsistence (In-State)	5,610					
b. Travel & Subsistence (Out-Of-State)						
c. Travel & Subsistence (Out-Of-Country)						
Total Travel	5,610					
B. CONTRACTUAL SERVICE S (Schedule B)						
a. Tuition, Rewards & Awards b. Communications, Transportation & Utilities	141,869					
c. Public Information	141,007					
d. Rents	5,502					
e. Repairs & Service						
f. Fees, Professional & Other Services	529,043	607,280	607,280			
g. Other Contractual Services	18,657	155,000	155,000			
h. Data Processing						
i. Other						
Total Contractual Services	695,071	762,280	762,280			
C. COMMODITIES (Schedule C)	~					
a. Maintenance & Construction Materials & Supplies	64,449	111,000	111,000			
b. Printing & Office Supplies & Materials c. Equipment, Repair Parts, Supplies & Accessories	5,781 5,567	36,000	36,000			
d. Professional & Scientific Supplies & Materials	693					
e. Other Supplies & Materials	35,970	10,000	10,000			
Total Commodities	112,460	157,000	157,000			
D. CAPITAL OUTLAY						
1. Total Other Than Equipment (Schedule D-1) 2. Equipment (Schedule D-2) b. Road Machinery, Farm & Other Working Equipment						
c. Office Machines, Furniture, Fixtures & Equipment	2,318	10,000	10,000			
d. IS Equipment (Data Processing & Telecommunications)	3,151	10,000	10,000			
e. Equipment - Lease Purchase	5,151					
f. Other Equipment	32,454					
Total Equipment (Schedule D-2)	37,923	10,000	10,000			
3. Vehicles (Schedule D-3)	,	, , , , , , , , , , , , , , , , , , , ,	,			
4. Wireless Comm. Devices (Schedule D-4)						
E. SUBSIDIES, LOANS & GRANTS (Schedule E)						
OTAL EXPENDITURES	1,335,689	1,393,577	1,393,577			
I. BUDGET TO BE FUNDED AS FOLLOWS:						
Cash Balance-Unencumbered						
General Fund Appropriation (Enter General Fund Lapse Below)						
State Support Special Funds Federal Funds Other Council Funds (Specify)						
Other Other Special Funds (Specify)	1,335,689	1,393,577	1,393,577			
	-,000,007		-,->0,0,7		<u> </u>	
					<u> </u>	
Less: Estimated Cash Available Next Fiscal Period						
TOTAL FUNDS (equals Total Expenditures above)	1,335,689	1,393,577	1,393,577			
GENERAL FUND LAPSE						
II: PERSONNEL DATA						
Number of Positions Authorized in Appropriation Bill a.) Perm Full	9	8	8			
b.) Perm Part						
c.) T-L Full						
d.) T-L Part Average Annual Vacancy Rate (Percentage) a.) Perm Full						
b.) Perm Part						
c.) T-L Full						
d.) T-L Part						

Page	1
------	---

Name of Agency : Jackson State Univ - University Stadium

Specify Funding Sources As Shown Below	FY 2016 Actual Amount	% of Line Item	% of Total Budget	FY 2017 Estimated Amount	% of Line Item	% of Total Budget	FY 2018 Requested Amount	% of Line Item	% of Total Budge
1. General									
State Support Special (Specify) 2. Budget Contingency Fund			-			-			-
3. Education Enhancement Fund			-						-
			-						-
4. Health Care Expendable Fund			-			-			-
5. Tobacco Control Fund			-						-
6. Capital Expense Fund			_			-			-
7. Working Cash Stabilization Reserve Fund			_			_			-
8. Federal Other Special (Specify)	484,625	100.00	-	464.207	100.00		464.207	100.00	-
	484,625	100.00	-	464,297	100.00	-	464,297	100.00	-
10. 11.			-			-			-
12.			_			-			-
	104 (05		26.0004	464.005		22.224			
Total Salaries	484,625		36.28%	464,297		33.32%	464,297		33.3
1. General									
State Support Special (Specify) 2. Budget Contingency Fund									
3. Education Enhancement Fund									
4. Health Care Expendable Fund									
4. Health Care Expendable Fund 5. Tobacco Control Fund									
6. Capital Expense Fund			-						-
7. Working Cash Stabilization Reserve Fund			_			_			-
8. Federal Other Special (Specify)	5 (10	100.00	-			-			-
9. Other	5,610	100.00	-			-			-
10.			-						-
11.			_			-			-
12.									
Total Travel	5,610		0.42%						
1. General State Support Special (Specify)									
2. Budget Contingency Fund			_						
3. Education Enhancement Fund			-						-
4. Health Care Expendable Fund			-						-
5. Tobacco Control Fund			-						-
6. Capital Expense Fund			-						-
1 1			_						-
7. Working Cash Stabilization Reserve Fund			_			-			-
8. Federal Other Special (Specify)	(05.071	100.00	-	7(2.2%)	100.00		762,280	100.00	-
	695,071	100.00		762,280	100.00		/02,280	100.00	
10. 11.									-
11.						_			
Total Contractual	695,071		52.04%	762,280		54.70%	762,280		54.7
1. General	075,071		0-104/0	,02,200		2 11/0 /0	, 02,200		
State Support Special (Specify)									
2. Budget Contingency Fund									
3. Education Enhancement Fund									
4. Health Care Expendable Fund									
5. Tobacco Control Fund									
6. Capital Expense Fund									
7. Working Cash Stabilization Reserve Fund									
8. Federal Other Special (Specify)									
9. Other	112,460	100.00		157,000	100.00		157,000	100.00	
10.									
11.									
	1	-							1
12.									

Page	2
------	---

Name of Agency : <u>Jackson State Univ - University Stadium</u>

Specify Funding Sources As Shown Below	FY 2016 Actual Amount	% of Line Item	% of Total Budget	FY 2017 Estimated Amount	% of Line Item	% of Total Budget	FY 2018 Requested Amount	% of Line Item	% of Total Budget
1. General State Support Special (Specify)									
2. Budget Contingency Fund			-						-
3. Education Enhancement Fund									
4. Health Care Expendable Fund			-						1
5. Tobacco Control Fund			-						
6. Capital Expense Fund			-						1
7. Working Cash Stabilization Reserve Fund			-						
0			-						1
8. Federal Other Special (Specify)			-						1
10.			-						
11.			-						
12.			-						-
12. Total Capital Other Than Equipment									
State Support Special (Specify)									
2. Budget Contingency Fund									
3. Education Enhancement Fund]
4. Health Care Expendable Fund									1
5. Tobacco Control Fund			_						
6. Capital Expense Fund			-						
7. Working Cash Stabilization Reserve Fund			-						
8. Federal Other Special (Specify)			-						
9. Other	37,923	100.00	-	10,000	100.00		10,000	100.00	1
10.			-	- 0,0 00					
11.			-						-
12.			-						1
Total Capital Equipment	37,923		2.84%	10,000		0.72%	10,000		0.72
1. General	37,923		2.84%	10,000		0.72%	10,000		0.72
I. General State Support Special (Specify)	37,923		2.84%	10,000		0.72%	10,000		0.72
1. General State Support Special (Specify) 2. Budget Contingency Fund	37,923		2.84%	10,000		0.72%	10,000		0.72
1. General State Support Special (Specify) 2. Budget Contingency Fund 3. Education Enhancement Fund	37,923		2.84%	10,000		0.72%	10,000		0.72
1. General State Support Special (Specify) 2. Budget Contingency Fund 3. Education Enhancement Fund 4. Health Care Expendable Fund 4.	37,923		2.84%	10,000		0.72%			0.72
1. General State Support Special (Specify) 2. Budget Contingency Fund 3. 3. Education Enhancement Fund 4. 4. Health Care Expendable Fund 5. 5. Tobacco Control Fund 4.	37,923		2.84%	10,000		0.72%			0.7
1. General State Support Special (Specify) 2. Budget Contingency Fund 3. Education Enhancement Fund 3. Education Enhancement Fund 4. Health Care Expendable Fund 5. Tobacco Control Fund 6. Capital Expense Fund	37,923		2.84%	10,000		0.72%			0.7
1. General State Support Special (Specify) 2. Budget Contingency Fund 3. Education Enhancement Fund 3. Education Enhancement Fund 4. Health Care Expendable Fund 5. Tobacco Control Fund 6. Capital Expense Fund 7. Working Cash Stabilization Reserve Fund 5.	37,923		2.84%	10,000		0.72%			0.7
1. General State Support Special (Specify) 2. Budget Contingency Fund 3 3. Education Enhancement Fund 4 4. Health Care Expendable Fund 5 5. Tobacco Control Fund 6 6. Capital Expense Fund 7 7. Working Cash Stabilization Reserve Fund 8 8. Federal Other Special (Specify)	37,923		2.84%			0.72%			0.72
1. General State Support Special (Specify) 2. Budget Contingency Fund 3. Education Enhancement Fund 3. Education Enhancement Fund 4. Health Care Expendable Fund 5. Tobacco Control Fund 6. Capital Expense Fund 6. Capital Expense Fund 7. Working Cash Stabilization Reserve Fund 8. Federal Other Special (Specify) 9. Other 0	37,923		2.84%			0.72%			0.7
1. General State Support Special (Specify) 2. Budget Contingency Fund 3 3. Education Enhancement Fund 4 4. Health Care Expendable Fund 5 5. Tobacco Control Fund 6 6. Capital Expense Fund 7 7. Working Cash Stabilization Reserve Fund 8 8. Federal Other Special (Specify) 9. Other 10	37,923		2.84%			0.72%			0.7
1. General State Support Special (Specify) 2. Budget Contingency Fund 3 3. Education Enhancement Fund 4 4. Health Care Expendable Fund 5 5. Tobacco Control Fund 6 6. Capital Expense Fund 7 7. Working Cash Stabilization Reserve Fund 8 8. Federal Other Special (Specify) 9. Other 10 11. 11	37,923		2.84%			0.72%			0.7
1. General State Support Special (Specify) 2. Budget Contingency Fund 3. Education Enhancement Fund 3. Education Enhancement Fund 4. Health Care Expendable Fund 5. Tobacco Control Fund 6. Capital Expense Fund 6. Capital Expense Fund 7. Working Cash Stabilization Reserve Fund 8. Federal Other Special (Specify) 9. Other 10.	37,923		2.84%			0.72%			
1. General State Support Special (Specify) 2. Budget Contingency Fund 3 3. Education Enhancement Fund 4 4. Health Care Expendable Fund 5 5. Tobacco Control Fund 6 6. Capital Expense Fund 7 7. Working Cash Stabilization Reserve Fund 8 8. Federal Other Special (Specify) 9. Other 10 11. 11	37,923		2.84%			0.72%			
1. General State Support Special (Specify) 2. Budget Contingency Fund 3 3. Education Enhancement Fund 4 4. Health Care Expendable Fund 5 5. Tobacco Control Fund 6 6. Capital Expense Fund 7 7. Working Cash Stabilization Reserve Fund 8 8. Federal Other Special (Specify) 9. Other 10 11. 12. Total Vehicles 1 1. General 1	37,923		2.84%			0.72%			
1. General State Support Special (Specify) 2. Budget Contingency Fund 3 3. Education Enhancement Fund 4 4. Health Care Expendable Fund 5 5. Tobacco Control Fund 6 6. Capital Expense Fund 7 7. Working Cash Stabilization Reserve Fund 8 8. Federal Other Special (Specify) 9. Other 10 11. 12. Total Vehicles 1 1. General State Support Special (Specify)	37,923		2.84%			0.72%			
1. General State Support Special (Specify) 2. Budget Contingency Fund 3 3. Education Enhancement Fund 4 4. Health Care Expendable Fund 5 5. Tobacco Control Fund 6 6. Capital Expense Fund 7 7. Working Cash Stabilization Reserve Fund 8 8. Federal Other Special (Specify) 9. Other 10 11. 12. Total Vehicles 1 1. General State Support Special (Specify) 2. Budget Contingency Fund 1	37,923		2.84%			0.72%			
1. General State Support Special (Specify) 2. Budget Contingency Fund 3 3. Education Enhancement Fund 4 4. Health Care Expendable Fund 5 5. Tobacco Control Fund 6 6. Capital Expense Fund 7 7. Working Cash Stabilization Reserve Fund 8 8. Federal Other Special (Specify) 9. Other 10 11. 12. Total Vehicles 1 1. General State Support Special (Specify) 2. Budget Contingency Fund 3 3. Education Enhancement Fund 14			2.84%			0.72%			
1. General State Support Special (Specify) 2. Budget Contingency Fund 3 3. Education Enhancement Fund 4 4. Health Care Expendable Fund 5 5. Tobacco Control Fund 6 6. Capital Expense Fund 7 7. Working Cash Stabilization Reserve Fund 8 8. Federal Other Special (Specify) 9. Other 10 10. 11 12. 11 12. 12 Total Vehicles 1 1. General State Support Special (Specify) 2. Budget Contingency Fund 3 3. Education Enhancement Fund 4 4. Health Care Expendable Fund 14			2.84%						
1. General State Support Special (Specify) 2. Budget Contingency Fund 3 3. Education Enhancement Fund 4 4. Health Care Expendable Fund 5 5. Tobacco Control Fund 6 6. Capital Expense Fund 7 7. Working Cash Stabilization Reserve Fund 8 8. Federal Other Special (Specify) 9. Other 10 10. 11 12. 11 12. 12 Total Vehicles 1 1. General State Support Special (Specify) 2. Budget Contingency Fund 3 3. Education Enhancement Fund 4 4. Health Care Expendable Fund 5 5. Tobacco Control Fund 10			2.84%						
1. General State Support Special (Specify) 2. Budget Contingency Fund 3 3. Education Enhancement Fund 4 4. Health Care Expendable Fund 5 5. Tobacco Control Fund 6 6. Capital Expense Fund 7 7. Working Cash Stabilization Reserve Fund 8 8. Federal Other Special (Specify) 9. Other 10 10. 11. 12. Total Vehicles 1. General State Support Special (Specify) 2. Budget Contingency Fund 3 3. Education Enhancement Fund 4 4. Health Care Expendable Fund 5 5. Tobacco Control Fund 6 6. Capital Expense Fund 5			2.84%						
1. General State Support Special (Specify) 2. Budget Contingency Fund 3 3. Education Enhancement Fund 4 4. Health Care Expendable Fund 5 5. Tobacco Control Fund 6 6. Capital Expense Fund 7 7. Working Cash Stabilization Reserve Fund 8 8. Federal Other Special (Specify) 9. Other 10 10. 11. 12. Total Vehicles 1. General State Support Special (Specify) 2. Budget Contingency Fund 1 3. Education Enhancement Fund 4 4. Health Care Expendable Fund 5 5. Tobacco Control Fund 6 6. Capital Expense Fund 7 7. Working Cash Stabilization Reserve Fund 7			2.84%			0.72%			
1. General State Support Special (Specify) 2. Budget Contingency Fund 3 3. Education Enhancement Fund 4 4. Health Care Expendable Fund 5 5. Tobacco Control Fund 6 6. Capital Expense Fund 7 7. Working Cash Stabilization Reserve Fund 8 8. Federal Other Special (Specify) 9. Other 10 11. 12 Total Vehicles 1 1. General State Support Special (Specify) 2. Budget Contingency Fund 3 3. Education Enhancement Fund 4 4. Health Care Expendable Fund 5 5. Tobacco Control Fund 6 6. Capital Expense Fund 7 7. Working Cash Stabilization Reserve Fund 8 8. Federal Other Special (Specify)									
1. General State Support Special (Specify) 2. Budget Contingency Fund 3 3. Education Enhancement Fund 4 4. Health Care Expendable Fund 5 5. Tobacco Control Fund 6 6. Capital Expense Fund 7 7. Working Cash Stabilization Reserve Fund 8 8. Federal Other Special (Specify) 9. Other 10 11. 12 Total Vehicles 1 1. General State Support Special (Specify) 2. Budget Contingency Fund 3 3. Education Enhancement Fund 4 4. Health Care Expendable Fund 5 5. Tobacco Control Fund 6 6. Capital Expense Fund 7 7. Working Cash Stabilization Reserve Fund 6									
1. General State Support Special (Specify) 2. Budget Contingency Fund 3 3. Education Enhancement Fund 4 4. Health Care Expendable Fund 5 5. Tobacco Control Fund 6 6. Capital Expense Fund 7 7. Working Cash Stabilization Reserve Fund 8 8. Federal Other Special (Specify) 9. Other 10 10. 11. 12. 11 Total Vehicles 1 1. General State Support Special (Specify) 2. Budget Contingency Fund 3 3. Education Enhancement Fund 4 4. Health Care Expendable Fund 5 5. Tobacco Control Fund 6 6. Capital Expense Fund 7 7. Working Cash Stabilization Reserve Fund 8 8. Federal Other Special (Specify)									
1. General State Support Special (Specify) 2. Budget Contingency Fund 3 3. Education Enhancement Fund 4 4. Health Care Expendable Fund 5 5. Tobacco Control Fund 6 6. Capital Expense Fund 7 7. Working Cash Stabilization Reserve Fund 8 8. Federal Other Special (Specify) 9. Other 10 11. 12 Total Vehicles 1. General State Support Special (Specify) 2. Budget Contingency Fund 3 3. Education Enhancement Fund 4 4. Health Care Expendable Fund 5 5. Tobacco Control Fund 6 6. Capital Expense Fund 7 7. Working Cash Stabilization Reserve Fund 8 8. Federal Other Special (Specify) 9. Other 0									
1. General State Support Special (Specify) 2. Budget Contingency Fund 3 3. Education Enhancement Fund 4 4. Health Care Expendable Fund 5 5. Tobacco Control Fund 6 6. Capital Expense Fund 7 7. Working Cash Stabilization Reserve Fund 8 8. Federal Other Special (Specify) 9. Other 0 10. 11. 12. 11. 12. 11. 12. 11. 12. 11. 12. 11. 13. General State Support Special (Specify) 2. Budget Contingency Fund 12. 3. Education Enhancement Fund 4 4. Health Care Expendable Fund 12. 5. Tobacco Control Fund 14 6. Capital Expense Fund 14 7. Working Cash Stabilization Reserve Fund 14 8. Federal Other Special (Specify) 9. Other 10.									

Name of Agency : Jackson State Univ - University Stadium

Specify Funding Sources As Shown Below	FY 2016 Actual Amount	% of Line Item	% of Total Budget	FY 2017 Estimated Amount	% of Line Item	% of Total Budget	FY 2018 Requested Amount	% of Line Item	% of Total Budget
1. General State Support Special (Specify)									
2. Budget Contingency Fund									
3. Education Enhancement Fund									
4. Health Care Expendable Fund									
5. Tobacco Control Fund									
6. Capital Expense Fund									
7. Working Cash Stabilization Reserve Fund									
8. Federal Other Special (Specify)						j			
9. Other									
10.									
11.									
12.									
Total Subsidies									
1. General									
State Support Special (Specify) 2. Budget Contingency Fund									•
3. Education Enhancement Fund									•
4. Health Care Expendable Fund									•
5. Tobacco Control Fund						-			•
6. Capital Expense Fund									
7. Working Cash Stabilization Reserve Fund									
8. Federal Other Special (Specify)									
9. Other	1,335,689	100.00		1,393,577	100.00		1,393,577	100.00	
10.									
11.									
12.									
TOTAL	1,335,689		100.00%	1,393,577		100.00%	1,393,577		100.00%

Jackson State Univ - University Stadium (263-05)

Name of Agency

S. STATE SUPPORT SPECIAL FUNDS		(1) Actual Revenues	(2) Estimated Revenues	(3) Requested Revenues
Source (Fund Number)	Detailed Description of Source	FY 2016	FY 2017	FY 2018
	Cash Balance-Unencumbered			
Budget Contingency Fund	BCF - Budget Contingency Fund			
Education Enhancement Fund	EEF - Education Enhancement Fund			
Health Care Expendable Fund	HCEF - Health Care Expendable Fund			
Tobacco Control Fund	TCF - Tobacco Control Fund			
Capital Expense Fund	CEF - Capital Expense Fund			
Working Cash Stabilization Reserve Fund	WCSRF - Working Cash Stabilization Reserve Fund			
	State Support Special Fund TOTAL			
STATE SUPPORT SPECIAL FUND LAP	SE			

A. FEDERAL FUNDS *		Percentage Match Requirement	(1) Actual Revenues	(2) Estimated Revenues	(3) Requested Revenues
Source (Fund Number)	Detailed Description of Source	FY 2017 FY 2018	FY 2016	FY 2017	FY 2018
	Cash Balance-Unencumbered				
	Federal Fund TOTAL				

B. OTHER SPECIAL FUNDS (NON-FED'L)		(1) Actual Revenues	(2) Estimated Revenues	(3) Requested Revenues
Source (Fund Number)	Detailed Description of Source	FY 2016	FY 2017	FY 2018
	Cash Balance-Unencumbered			
Other (Other)	Other	1,335,689	1,393,577	1,393,577
	Other Special Fund TOTAL	1,335,689	1,393,577	1,393,577
	Other Special Fund TOTAL	1,335,689	1,393,577	

SECTIONS S + A + B TOTAL	1,335,689	1,393,577	1,393,577
--------------------------	-----------	-----------	-----------

C. TREASURY FUND/BANK			(1)	(2)	(3)
ACCOUNTS *			Reconciled		
	Fund/Account		Balance	Balance	Balance
Name of Fund/Account	Number	Name of Bank (If Applicable)	as of 6/30/16	as of 6/30/17	as of 6/30/18

* Any non-federal funds that have restricted uses must be identified and narrative of restrictions attached.

NARRATIVE OF SPECIAL FUNDS DETAIL AND TREASURY FUND/BANK ACCOUNTS

Jackson State Univ - University Stadium (263-05)

Name of Agency

OTHER SPECIAL FUNDS

Annual Funding for University Stadium

TREASURY FUND / BANK

Jackson State Univ - University Stadium (263-05)

Name of Agency

SUMMARY OF ALL PROGRAMS

Program

		FY 2016 Actual							
	(1)	(2)	(3)	(4)	(5)				
	General	State Support Special	Federal	Other Special	Total				
Salaries,Wages & Fringe				484,625	484,625				
Travel				5,610	5,610				
Contractual Services				695,071	695,071				
Commodities				112,460	112,460				
Other Than Equipment									
Equipment				37,923	37,923				
Vehicles									
Wireless Communication Devices									
Subsidies, Loans & Grants									
Total				1,335,689	1,335,689				
No. of Positions (FTE)	9.00				9.00				

	FY 2017 Estimated					
	(6)	(7)	(8)	(9)	(10)	
	General	State Support Special	Federal	Other Special	Total	
Salaries,Wages & Fringe				464,297	464,297	
Travel						
Contractual Services				762,280	762,280	
Commodities				157,000	157,000	
Other Than Equipment						
Equipment				10,000	10,000	
Vehicles						
Wireless Communication Devices						
Subsidies, Loans & Grants						
Total				1,393,577	1,393,577	
No. of Positions (FTE)				8.00	8.00	

	FY 2018 Increase/Decrease for Continuation					
	(11)	(11) (12)	(13)	(14)	(15)	
	General	State Support Special	Federal	Other Special	Total	
Salaries, Wages & Fringe						
Travel						
Contractual Services						
Commodities						
Other Than Equipment						
Equipment						
Vehicles						
Wireless Communication Devices						
Subsidies, Loans & Grants						
Total						
No. of Positions (FTE)						

Note: FY2018 Total Request = FY2017 Estimated + FY2018 Incr(Decr) for Continuation + FY2018 Expansion/Reduction of Existing Activities + FY2018 New Activities.

Jackson State Univ - University Stadium (263-05)

Name of Agency

SUMMARY OF ALL PROGRAMS

Program

		FY 2018 Expansion/Reduction of Existing Activities						
	(16)	(17)	(18)	(19)	(20)			
	General	State Support Special	Federal	Other Special	Total			
Salaries,Wages & Fringe								
Travel								
Contractual Services								
Commodities								
Other Than Equipment								
Equipment								
Vehicles								
Wireless Communication Devices								
Subsidies, Loans & Grants								
Total								
No. of Positions (FTE)								

	FY 2018 New Activities (*)					
	(21)	(22)	(23)	(24)	(25)	
	General	State Support Special	Federal	Other Special	Total	
Salaries,Wages & Fringe						
Travel						
Contractual Services						
Commodities						
Other Than Equipment						
Equipment						
Vehicles						
Wireless Communication Devices						
Subsidies, Loans & Grants						
Total						
No. of Positions (FTE)						

	FY 2018 Total Request					
	(26)	(27)	(28)	(29)	(30)	
	General	State Support Special	Federal	Other Special	Total	
Salaries,Wages & Fringe				464,297	464,297	
Travel						
Contractual Services				762,280	762,280	
Commodities				157,000	157,000	
Other Than Equipment						
Equipment				10,000	10,000	
Vehicles						
Wireless Communication Devices						
Subsidies, Loans & Grants						
Total				1,393,577	1,393,577	
No. of Positions (FTE)				8.00	8.00	

Note: FY2018 Total Request = FY2017 Estimated + FY2018 Incr(Decr) for Continuation + FY2018 Expansion/Reduction of Existing Activities + FY2018 New Activities.

SUMMARY OF PROGRAMS FORM MBR-1-03sum

Jackson State Univ - University Stadium (263-05)

Name of Agency

FUNDING REQUESTED FISCAL YEAR 2018

	PROGRAM	GENERAL	ST. SUPP. SPECIAL	FEDERAL	OTHER SPECIAL	TOTAL
1	. STUDENT SERVICES				1,393,577	1,393,577
	Summary of All Programs				1,393,577	1,393,577

Program 1 of 1 STUDENT SERVICES

Jackson State Univ - University Stadium (263-05)

Name of Agency

Program

		FY 2016 Actual						
	(1)	(2)	(3)	(4)	(5)			
	General	State Support Special	Federal	Other Special	Total			
Salaries, Wages & Fringe				484,625	484,625			
Travel				5,610	5,610			
Contractual Services				695,071	695,071			
Commodities				112,460	112,460			
Other Than Equipment								
Equipment				37,923	37,923			
Vehicles								
Wireless Communication Devices								
Subsidies, Loans & Grants								
Total				1,335,689	1,335,689			
No. of Positions (FTE)	9.00				9.00			

	FY 2017 Estimated					
-	(6)	(7)	(8)	(9)	(10)	
	General	State Support Special	Federal	Other Special	Total	
Salaries,Wages & Fringe				464,297	464,297	
Travel						
Contractual Services				762,280	762,280	
Commodities				157,000	157,000	
Other Than Equipment						
Equipment				10,000	10,000	
Vehicles						
Wireless Communication Devices						
Subsidies, Loans & Grants						
Total				1,393,577	1,393,577	
No. of Positions (FTE)				8.00	8.00	

	FY 2018 Increase/Decrease for Continuation					
	(11)	(12)	(13)	(14)	(15)	
	General	State Support Special	Federal	Other Special	Total	
Salaries,Wages & Fringe						
Travel						
Contractual Services						
Commodities						
Other Than Equipment						
Equipment						
Vehicles						
Wireless Communication Devices						
Subsidies, Loans & Grants						
Total						
No. of Positions (FTE)						

Note: FY2018 Total Request = FY2017 Estimated + FY2018 Incr(Decr) for Continuation + FY2018 Expansion/Reduction of Existing Activities + FY2018 New Activities.

Program 1 of 1 STUDENT SERVICES

Jackson State Univ - University Stadium (263-05)

Name of Agency

Program

	FY 2018 Expansion/Reduction of Existing Activities						
	(16)	(17)	(18)	(19)	(20)		
	General	State Support Special	Federal	Other Special	Total		
Salaries,Wages & Fringe							
Travel							
Contractual Services							
Commodities							
Other Than Equipment							
Equipment							
Vehicles							
Wireless Communication Devices							
Subsidies, Loans & Grants							
Total							
No. of Positions (FTE)							

	FY 2018 New Activities (*)					
	(21)	(22)	(23)	(24)	(25)	
	General	State Support Special	Federal	Other Special	Total	
Salaries, Wages & Fringe						
Travel						
Contractual Services						
Commodities						
Other Than Equipment						
Equipment						
Vehicles						
Wireless Communication Devices						
Subsidies, Loans & Grants						
Total						
No. of Positions (FTE)						

	FY 2018 Total Request					
	(26)	(27)	(28)	(29)	(30)	
	General	State Support Special	Federal	Other Special	Total	
Salaries,Wages & Fringe				464,297	464,297	
Travel						
Contractual Services				762,280	762,280	
Commodities				157,000	157,000	
Other Than Equipment						
Equipment				10,000	10,000	
Vehicles						
Wireless Communication Devices						
Subsidies, Loans & Grants						
Total				1,393,577	1,393,577	
No. of Positions (FTE)				8.00	8.00	

Note: FY2018 Total Request = FY2017 Estimated + FY2018 Incr(Decr) for Continuation + FY2018 Expansion/Reduction of Existing Activities + FY2018 New Activities.

PROGRAM DECISION UNITS

Jackson State Univ - University Stadium

1 - STUDENT SERVICES

ABCDEEXPRONTURESFination (F)Tol PadateTol Padate<	Jackson State Univ - Uni	iversity Stauluin	L					1 - STUDENT S	
Present rulePY 2017 Appropriate DPANon-Recur DPAProduct rule CongetPY 2018 ToolPSNLARES464,297Conget464,297AAAASNLARES464,297CCAAAASNLARES464,297CCAAAASNLARES464,297CCAAAASNLARES464,297CCAAAASNLARESACCAAAASNLARESCCCAAAASNLARESCCCCCAASNLARESCCCCCAASNLARESCCCCCCASNLARESCCCCCCASNLARESCCCCCCCSNLARESCCCCCCCSNLARESCCCCCCCSNLARESCCCCCCCCSNLARESCCCCCCCCSNLARESCCCCCCCCSNLARESCCCCCCCCSNLARESCCCCCCC <th>Name of Agency</th> <th></th> <th></th> <th></th> <th></th> <th></th> <th></th> <th>Program N</th> <th>lame</th>	Name of Agency							Program N	lame
EXPENDITURES OPINAL CENNAL GENNAL GENNAL TS VP. PSPCLALDPANemChange Ad4.207Request Ad4.207Ad4.207GENNAL TRUERAL TOTHER464.207464.207464.207464.207464.207GENNAL TRUERAL TOTHER464.207464.207464.207464.207464.207GENNAL TRUERAL TOTHER464.207464.207464.207464.207464.207GENNAL TRUERAL TOTHER464.207464.207464.207464.207464.207GENNAL TRUERAL TOTHER464.207464.207464.207464.207464.207GENNAL TRUERAL<		А	В	С	D	Е			
EXPENDITURES OPINAL CENNAL GENNAL GENNAL TS VP. PSPCLALDPANemChange Ad4.207Request Ad4.207Ad4.207GENNAL TRUERAL TOTHER464.207464.207464.207464.207464.207GENNAL TRUERAL TOTHER464.207464.207464.207464.207464.207GENNAL TRUERAL TOTHER464.207464.207464.207464.207464.207GENNAL TRUERAL TOTHER464.207464.207464.207464.207464.207GENNAL TRUERAL TOTHER464.207464.207464.207464.207464.207GENNAL TRUERAL<									
SALARES464,297464,297464,297464,297GENERAL </td <td>EXPENDITURES</td> <td>Appropriated</td> <td></td> <td></td> <td></td> <td></td> <td></td> <td></td> <td></td>	EXPENDITURES	Appropriated							
GENERAL	SALARIES	464,297							
NT. SUP, SPECIAL Image: Constraint of the second		,							
FEDERAL Image Image <thimage< th=""> Image Image <t< td=""><td>ST. SUP. SPECIAL</td><td></td><td></td><td></td><td></td><td></td><td></td><td></td><td></td></t<></thimage<>	ST. SUP. SPECIAL								
OTHER 464.297 464.297									
TRAVEL Image: Constant of the second se		464.297				464.297			
GENERAL Image: Control of the second se									
ST. SUP.SPECIAL Image: State of the s									
FEDERAL Image									
OTHER Image: Contract of the second sec									
CONTRACTUAL 762.280 762.280 GENERAL 1 1 ST. SUP, SPECIAL 762.280 157,000 O'HIR 762.280 157,000 O'HIR 762.280 157,000 GENERAL 157,000 10,000 GENERAL 10,000 10,000 GENERAL 10,000 <td></td> <td></td> <td></td> <td></td> <td></td> <td></td> <td></td> <td></td> <td></td>									
GENRAL Image: Constraint of the second		7(2,280				7(2.280			
ST. SUP. SPECIAL OTHER 762.280 762.280 ORNOTES 157.000 157.000 GRNRAL ST. SUP, SPECIAL GRNRAL OTHER 157,000 157,000 OTHER 157,000 157,000 OTHER 157,000 OTHER 157,000 GENERAL GENERAL OTHER 10,000 OTHER 10,000 OTHER 10,000 OTHER 10,000 GENERAL		/62,280				/62,280			
FEDERAL Image: Control of the strength of the strengt of the strengt of the strength of the strength of the strength o									
OTHER 76.2.20 76.2.20 GENERAL 157.000 157.000 GENERAL 157.000 157.000 ST SUP SPECIAL 157.000 157.000 OTHER 157.000 157.000 CHARAL 157.000 157.000 CHARAL 157.000 157.000 CHARAL 157.000 157.000 CFNIRAL 157.000 157.000 CFNIRAL 10.000 100.000 CENERAL 10.000 100.000 CENERAL 10.000 100.000 OTHER 10.000 100.000 CENERAL 10.000 100.000 OTHER 10.000 100.000 VEHICLES 100.000 100.000 FEDERAL 100.000 100.000 OTHER 10.000 100.000 VEHICLES 100.000 100.000 GENERAL 100.000 100.000 ST. SUP. SPECIAL 100.000 100.000 GENERAL 100.000 1									
COMMONTIES 157,000 157,000 GENERAL ST SUP SPECIAL FEDERAL OTHER GENERAL OTHER GENERAL ST SUP SPECIAL OTHER GUIPMENT 10,000 OTHER FEDERAL OTHER									
GENERAL									
ST. SUP. SPECIAL 157,000 157,000 CAPITAL-OTE 157,000 157,000 CAPITAL-OTE 157,000 157,000 GENERAL 157,000 157,000 ST. SUP. SPECIAL 157,000 10,000 GENERAL 10,000 10,000 GENERAL 10,000 10,000 GENERAL 10,000 10,000 ST. SUP. SPECIAL 10,000 10,000 FIDERAL 10,000 10,000 OTHER 10,000 10,000 ST. SUP, SPECIAL 10,000 10,000 FEDERAL 10,000 10,000 GENERAL 10,000 10,000 ST. SUP, SPECIAL 10,000 10,000 GENERAL 10,000 10,000		157,000				157,000			
FEDERAL Image: Stress of the str									
OTHER 157,000 157,000 GENERAL GENERAL ST. SUP, SPECIAL GENERAL OTHER									
CAPITIALOPE									
GENERAL Image: Constraint of the second		157,000				157,000			
ST. SUP. SPECIAL <td< td=""><td>CAPTITAL-OTE</td><td></td><td></td><td></td><td></td><td></td><td></td><td></td><td></td></td<>	CAPTITAL-OTE								
FEDERAL Image: Constraint of the system	GENERAL								
OTHER Image: Constraint of the second s	ST. SUP. SPECIAL								
EQUIPMENT 10,000 10,000 GENERAL ST. SUP, SPECIAL FEDERAL OTHER 10,000 OTHER 10,000 GENERAL	FEDERAL								
EQUIPMENT 10,000 10,000 GENERAL ST. SUP, SPECIAL FEDERAL OTHER 10,000 OTHER 10,000 GENERAL	OTHER								
GENERAL Image: Constraint of the second		10,000				10,000			
ST. SUP. SPECIAL Image: state of the		- ,				.,			
FEDERAL 0 10,000 10,000 OTHER 10,000 10,000 0 GENERAL 0 0 0 ST. SUP. SPECIAL 0 0 0 FEDERAL 0 0 0 0 OTHER 0 0 0 0 0 WIRELESS DEV 0 0 0 0 0 GENERAL 0 0 0 0 0 0 GENERAL 0									
OTHER 10,000 10,000 VEHICLES GENERAL ST. SUP. SPECIAL FEDERAL OTHER GENERAL									
VEHICLES Image: Constraint of the second secon		10.000				10,000			
GENERAL Image: Constraint of the second		10,000				10,000			
ST. SUP. SPECIAL Image: Special of the special of									
FEDERAL Image: Constraint of the sector									
OTHER Image: Constraint of the system of									
WIRELESS DEV									
GENERAL Image: Constraint of the system									
ST. SUP. SPECIAL Image: Stress of the st									
FEDERAL Image: Constraint of the system									
OTHER Image: Substidies of the substidies of									
SUBSIDIES Image: Subscript of the system of th									-
GENERAL Image: Constraint of the synthetic of									
ST. SUP. SPECIAL Image: SPECIAL Ima									
FEDERAL Image: Constraint of the system									
OTHER Image: constraint of the system of the s									
TOTAL 1,393,577 1,393,577 FUNDING									
FUNDING GENERAL FUNDS Image: Constraint of the system of									
GENERAL FUNDS Image: constraint of the second s	TOTAL	1,393,577				1,393,577			
GENERAL FUNDS Image: constraint of the second s	FUNDING								
ST. SUP .SPCL FUNDSImage: SPCL FUNDSImage: SPCL FUNDSImage: SPCL FUNDSImage: SPCL FUNDSOTHER SP. FUNDS1,393,577Image: SPCL FUNDSImage: SPCL FUNDSPOSITIONSGENERAL FTEImage: SPCL FTEImage: SPCL FUNDSFEDERAL FTEImage: SPCL FUNDSImage: SPCL FUNDSFEDERAL FTEImage: SPCL FUNDSImage: SPCL FUNDSOTHER SP. FTEImage: SPCL FUNDSImage: SPCL FUNDSGENERAL FTEImage: SPCL FUNDS				r	1	1			
FEDERAL FUNDS1,393,57711,393,577OTHER SP. FUNDS1,393,5771,393,5771TOTAL1,393,57711,393,577POSITIONSGENERAL FTEImage: Colspan="4">Image: Colspan="4"Image: Colspan="4" Image:									
OTHER SP. FUNDS 1,393,577 1,393,577 TOTAL 1,393,577 1,393,577 POSITIONS GENERAL FTE Image: Construct of the second s									
TOTAL 1,393,577 POSITIONS GENERAL FTE ST. SUP. SPCL. FTE FEDERAL FTE OTHER SP. FTE 8.00									
POSITIONS GENERAL FTE ST. SUP. SPCL. FTE FEDERAL FTE OTHER SP. FTE 8.00	OTHER SP. FUNDS	1,393,577				1,393,577			
GENERAL FTE Image: Constraint of the system of the syste	TOTAL	1,393,577				1,393,577			
ST. SUP. SPCL. FTE Image: Stress of the	POSITIONS				-		· · · · ·		
ST. SUP. SPCL. FTE Image: Stress of the	GENERAL FTE								
FEDERAL FTE Image: Constraint of the system Image: Constraintof the system Image: Constand of the system									
OTHER SP. FTE 8.00 8.00									
UTIEKULTE	FEDERAL FTE								
TOTAL 8.00 8.00	OTHER SP. FTE								
	TOTAL	8.00				8.00			

PRIORITY LEVEL :

PROGRAM NARRATIVE

Program Data Collected in Accordance with the Mississippi Performance Budget and Strategic Planning Act of 1994 (To Accompany Form MBR-1-03)

Jackson State Univ - University Stadium

1 - STUDENT SERVICES

Name of Agency

Program Name

I. Program Description: {Description}

II. Program Objective: {Objective}

Elements of Quality Program Design

For the Evaluation of Requests to Fund New Programs or New Activity in an Existing Program (To Accompany Form MBR-1-03A)

PROGRAM PERFORMANCE INDICATORS AND MEASURES

Program Data Collected in Accordance with the Mississippi Performance Budget and Strategic Planning Act of 1994

Form MBR1-03PC PROGRAM 3% GENERAL FUND REDUCTION AND NARRATIVE EXPLANATION

Jackson State Univ - University Stadium (263-05)

TOTAL

		Fi	scal Year 2017 Fundi	ıg	FY 2017 GF PERCENT
		Total Funds	Reduced Amount	Reduced Funding Amount	REDUCED
Program N	Name: (1) STUDENT SERVICES				
	General				
	State Support Special				
	Federal				
	Other Special	1,393,577		1,393,577	
	TOTAL	1,393,577		1,393,577	
unativo Evo		_,,_			
arrative Exp Program N					
	lanation:				
	Name: (99) Summary of All Program				
	Janation: Jame: (99) Summary of All Program General				

1,393,577

1,393,577

Jackson State Univ - University Stadium (263-05)

Name of Agency

- A. Explain Rate and manner in which board members are reimbursed:
- B. Estimated number of meetings FY 2017:
- C. Names of Members

City, Town, Residence

Appointed By

Date of Appointment Length of Term

Identify Statutory Authority (Code Section or Executive Order Number)*

*If Executive Order, please attach copy.

SCHEDULE B CONTRACTUAL SERVICES

Jackson State Univ - University Stadium (263-05)

MINOR OBJECT OF EXPENDITURE	(1) Actual Expenses FY Ending June 30, 2016	(2) Estimated Expenses FY Ending June 30, 2017	(3) Requested for FY Ending June 30, 2018
B. Transportation & Utilities (61100xxx-61200xxx)			
5220 Telephone-Basic Line	1,125		
5230 Telephone-Long Distance	4		
5240 Telephone-Installation	663		
5250 Cable TV	1,080		
5310 Electricity	105,365		
5320 Heat	5,707		
5330 Heat	17,356		
5340 Sewage	7,803		
5350 Garbage Disposal	2,766		
Total	141,869		
C. Public Information (61300xxx-61310xxx)			
5410 Advertising			
Total			
D. Rents (61400xxx-61490xxx)	•		
5540 Rental of EDP and Computer Equipment	5,502		
Total	5,502		
F. Fees, Professional & Other Services (61600xxx-61699xxx)			
5781 Consultant Fees			
5790 Other Professional Fees and Services	529,043	607,280	607,280
Total	529,043	607,280	607,280
G. Other Contractual Services (61700xxx-61790xxx, 61900xxx)	· · ·	•	
5810 Insurance & Fidelity Bonds			
5830 Laundry &Dry Cleaning	4,386		
5890 Other Contractual Services	14,271	155,000	155,000
Total	18,657	155,000	155,000
Grand Total			
(Enter on Line 1-B of Form MBR-1)	695,071	762,280	762,280
Funding Summary:			
General Funds			
State Support Special Funds			
Federal Funds			
Other Special Funds	695,071	762,280	762,280

SCHEDULE B CONTRACTUAL SERVICES

Jackson State Univ - University Stadium (263-05)

MINOR OBJECT OF EXPENDITURE	(1)	(2)	(3)
	Actual Expenses	Estimated Expenses	Requested for
	FY Ending	FY Ending	FY Ending
	June 30, 2016	June 30, 2017	June 30, 2018
Total Funds	695,071	762,280	762,280

SCHEDULE C COMMODITIES

Jackson State Univ - University Stadium (263-05)

MINOR OBJECT OF EXPENDITURE	(1) Actual Expenses FY Ending June 30, 2016	(2) Estimated Expenses FY Ending June 30, 2017	(3) Requested for FY Ending June 30, 2018
A. Maintenance & Constr. Materials & Supplies (62000xxx, 62015x		I	
6010 Land Improvement Supplies	2,975	111,000	111,000
6030 Paints and Preservatives	20,365		
6040 Hardware, Plumbing and Electrical Supplies	12,729		
6050 Custodial Supplies and Cleaning Agents	20,272		
6090 Other Maintenance Materials	8,108		
Total	64,449	111,000	111,00
B. Printing & Office Supplies & Materials (62010xxx, 62085xxx, 62	100xxx, 62125xxx, 62400xxx)		
6110 Prining, Binding, & Padding	2,157	26,000	26,000
6130 Office Supplies and Material	3,624	10,000	10,00
Total	5,781	36,000	36,00
C. Equipment Repair Parts, Supplies & Acces. (62050xxx, 62072xx	x, 62110xxx, 62115xxx, 62120xxx	x, 62130xxx)	
6210 Fuels- Gasoline	4,116		
6230 Tires and Tubes			
6250 Shop Supplies	880		
6290 Other Equipment Repair Parts and Supplies	571		
Total	5,567		
D. Professional & Sci. Supplies and Materials (62025xxx, 62030xxx	, 62070xxx, 62095xxx, 62105xxx)	•	
6390 Other Professional & Scientific Supplies	693		
Total	693		
E. Other Supplies & Materials (62005xxx, 62020xxx, 62035xxx, 620 62135xxx, 62140xxx, 62405xxx, 62415xxx, 62500xxx-62999xxx)	40xxx, 62045xxx, 62060xxx, 620	65xxx, 62075xxx-62080x	xx, 62090xxx,
6440 Food for Persons	17,192	10,000	10,00
6460 Seeds and Plants	8,885		
6470 Fertilizer and Chemical	9,893		
6490 Other Supplies and Material			
Total	35,970	10,000	10,00
Grand Total			
(Enter on Line 1-C of Form MBR-1)	112,460	157,000	157,00
Funding Summary:			
General Funds			
State Support Special Funds			
Federal Funds			
Other Special Funds	112,460	157,000	157,00

Jackson State Univ - University Stadium (263-05)

MINOR OBJECT OF EXPENDITURE	(1)	(2)	(3)
	Actual Expenses	Estimated Expenses	Requested for
	FY Ending	FY Ending	FY Ending
	June 30, 2016	June 30, 2017	June 30, 2018
Total Funds	112,460	157,000	157,000

SCHEDULE D-1 CAPITAL OUTLAY OTHER THAN EQUIPMENT

Jackson State Univ - University Stadium (263-05)

MINOR OBJECT OF EXPENDITURE	(1) Actual Expenses FY Ending June 30, 2016	(2) Estimated Expenses FY Ending June 30, 2017	(3) Requested for FY Ending June 30, 2018
Grand Total (Enter on Line 1-D-1 of Form MBR-1)			
Funding Summary: General Funds			
State Support Special Funds			
Federal Funds Other Special Funds			
Total Funds			

SCHEDULE D-2 CAPITAL OUTLAY EQUIPMENT

Jackson State Univ - University Stadium (263-05)

Name of Agency

Total Funds

	Act. FY Ending June 30, 2016		Est. FY Ending June 30, 2017		Req. FY Ending June 30, 2018	
EQUIPMENT BY ITEM	No. of Units	Total Cost	No. of Units	Total Cost	No. of Units	Total Cost

C. Office Machines, Furniture, Fixtures, Equip. (632001	00)					
8210 Office Machines, Furniture, Fixtures & Equip	1	2,318	1	10,000	1	10,000
Total	2,318			10,000		10,000
D. IS Equipment (DP & Telecommunications) (63200100))					
8260 Radio and Television Equipment	1	1,083				
Other Data Processing Equipment	1	2,068				
Total		3,151				
F. Other Equipment (63200100)	•					
8290	1	32,454				
Total		32,454				
Grand Total						
(Enter on Line 1-D-2 of Form MBR-1)		37,923		10,000		10,000
Funding Summary:						
General Funds						
State Support Special Funds						
Federal Funds						
Other Special Funds		37,923		10,000		10,000

37,923

10,000

10,000

SCHEDULE D-3 PASSENGER/WORK VEHICLES

Jackson State Univ - University Stadium (263-05)

Name of Agency	Vehicle	Act. FY	Ending June 30, 2016	Est. FY	Ending June 30, 2017	Req. FY Ending June 30, 2018	
MINOR OBJECT OF EXPENDITURE	Inventory June 30, 2016	No. of Units Total Cost		No. of Units	Total Cost	No. of Units	Total Cost
CPAND TOTAL							

GRAND TOTAL		
(Enter on Line 1-D-3 of Form MBR-1)		
Funding Summary:		
General Funds		
State Support Special Funds		
Federal Funds		
Other Special Funds		
Total Funds		

SCHEDULE D-4 WIRELESS COMMUNICATION DEVICES

Jackson State Univ - University Stadium (263-05)

	Device	Act. FY	Ending June 30, 2016	Est. FY	Ending June 30, 2017	Req. FY	Ending June 30, 2018
MINOR OBJECT OF EXPENDITURE	Inventory June 30, 2016	No. of Devices	Actual Cost	No. of Devices	Estimated Cost	No. of Devices	Requested Cost

Grand Total		
(Enter on Line 1-D-4 of Form MBR-1)		
Funding Summary:		
General Funds		
State Support Special Funds		
Federal Funds		
Other Special Funds		
Total Funds		

SCHEDULE E SUBSIDIES, LOANS & GRANTS

Jackson State Univ - University Stadium (263-05)

MINOR OBJECT OF EXPENDITURE	(1) Actual Expenses FY Ending June 30, 2016	(2) Estimated Expenses FY Ending June 30, 2017	(3) Requested for FY Ending June 30, 2018
Grand Total (Enter on Line 1-E of Form MBR-1)			
Funding Summary:			
General Funds			
State Support Special Funds			
Federal Funds			
Other Special Funds			
Total Funds			

NARRATIVE 2018 BUDGET REQUEST

Jackson State Univ - University Stadium (263-05)

Name of Agency

Annual Funding for University Stadium

OUT-OF-STATE TRAVEL FISCAL YEAR 2018

Jackson State Univ - University Stadium (263-05)

Name of Agency

Note: All expenditures recorded on this form must be totaled and said total must agree with the out-of-state travel amount indicated for FY 2016 on Form Mbr-1, line 1.A.2.b.

Employee's Name

Destination

Purpose

Travel Cost Funding Source

Total Out of State Cost

FEES, PROFESSIONAL AND OTHER SERVICES

Jackson State Univ - University Stadium (263-05)

TYPE OF FEE AND NAME OF VENDOR	Retired w/ PERS	(1) Actual Expenses FY Ending June 30, 2016	(2) Estimated Expenses FY Ending June 30, 2017	(3) Requested Expenses FY Ending June 30, 2018	Fund Source
5790 Other Professional Fees and Services					
Other Professional Fees and Services/Professional					
Comp. Rate: NA	NO	529,043	607,280	607,280	Other
Total 5790 Other Professional Fees and Services		529,043	607,280	607,280	
GRAND TOTAL		529,043	607,280	607,280	

VEHICLE PURCHASE DETAILS

Jackson State Univ - University Stadium (263-05)

Name of Agency

Year Model

Person(s) Assigned To V

Vehicle Purpose/Use

ReplacementFY2018Or New?Req. Cost

TOTAL VEHICLE REQUEST

VEHICLE INVENTORY AS OF JUNE 30, 2016

Jackson State Univ - University Stadium (263-05)

Vehicle	Vehicle Description	Model	Model	Demon(c) Assigned To	Purpose/Use	Teg Number	Mileage on	Average Miles	Replacemen	nt Proposed
Туре	Vehicle Description	Year	Widdel	Person(s) Assigned To	rurpose/Ose	Tag Number	6-30-2016	per Year	FY2017	FY2018

VEHICLE POOL MEMBER LIST 2018 BUDGET REQUEST

Jackson State Univ - University Stadium (263-05)

PRIORITY OF DECISION UNITS FISCAL YEAR 2018

Jackson State Univ - University Stadium (263-05)

Name of Agency

-

Program Decision Unit

Object

Amount

_

CAPITAL LEASES

Jackson State Univ - University Stadium (263-05)

						Amou	int of Each Pay	yment		Т	otal of Payme	nts To Be Mad	e	
	Original	Original No. of	No. of Months	Last		A	Actual FY 201	6	Es	timated FY 20	17	Re	quested FY 20)18
VENDOR/ ITEM LEASED	Date of Lease	Months of Lease	Remaining on 6-30-16	Payment Date	Interest Rate	Principal	Interest	Total	Principal	Interest	Total	Principal	Interest	Total

Summary of 3% General Fund Program Reduction to FY 2017 Appropriated Funding by Major Object

Jackson State Univ - University Stadium (263-05)

Major Object	FY2017 General Fund Reduction	EFFECT ON FY2017 STATE SUPPORT SPECIAL FUNDS	EFFECT ON FY2017 FEDERAL FUNDS	EFFECT ON FY2017 OTHER SPECIAL FUNDS	TOTAL 3% REDUCTIONS
SALARIES, WAGES, FRINGE					
TRAVEL					
CONTRACTUAL					
COMMODITIES					
OTHER THAN EQUIPMENT					
EQUIPMENT					
VEHICLES					
WIRELESS COMM. DEVS.					
SUBSIDIES, LOANS, ETC					
TOTALS					

BOARD OF TRUSTEES OF STATE INSTITUTIONS OF HIGHER LEARNING STATE OF MISSISSIPPI

Schedule A

Salaries and Wages

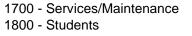
Agency: Jackson State University - University Stadium

	Actual Expenses			xpenses	Required for		
	FY End	ding	FY End	ding	FY Ending		
	30-Jun	-16	30-Jur	n-17	30-Jun-18		
CURRENT POSITIONS:	FTE	Dollars	FTE	Dollars	FTE	Dollars	
1100 - Exec, Admin & Managerial 1200 - Faculty	1.00	95,918	2.00	149,942	2.00	149,942	
9 month	0.00	0	0.00	0	0.00	0	
12 month	0.00	0	0.00	0	0.00	0	
Other	<u>0.00</u>	<u>0</u>	<u>0.00</u>	<u>0</u>	<u>0.00</u>	<u>0</u>	
Total Faculty	0.00	0	0.00	0	0.00	0	
1300 - Professional Non-faculty	4.00	146,012	1.00	50,969	1.00	50,969	
1400 - Clerical and Secretarial	0.00	0	1.00	28,000	1.00	28,000	
1500 - Technical & Paraprofessional	0.00	0	0.00	0	0.00	0	
1600 - Skilled Crafts	1.00	34,590	2.00	69,180	2.00	69,180	
1700 - Services/Maintenance	3.00	88,238	2.00	53,649	2.00	53,649	
1800 - Students	<u>0.00</u>	<u>0</u>	<u>0.00</u>	<u>0</u>	<u>0.00</u>	<u>0</u>	
TOTAL	9.00	364,758	8.00	351,740	8.00	351,740	

NEW POSITIONS REQUIRED FOR FY 2010:

^{1100 -} Exec, Admin & Managerial

1100 - Exec, Aumin & Managenai
1200 - Faculty
9 month
12 month
Other
1300 - Professional Non-faculty
1400 - Clerical and Secretarial
1500 - Technical & Paraprofessional
1600 - Skilled Crafts





TOTAL

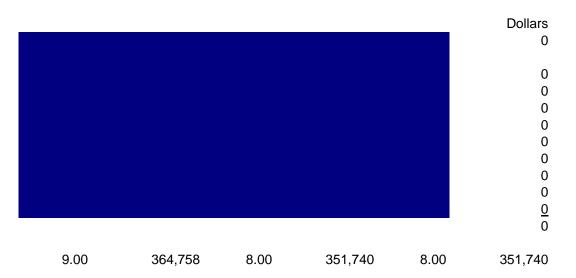
PROMOTIONS, REALIGNMENTS, RECLASSIFICATIONS FOR FY 2010:

- 1100 Exec, Admin & Managerial
- 1200 Faculty 9 month 12 month Other 1300 - Professional Non-faculty 1400 - Clerical and Secretarial 1500 - Technical & Paraprofessional 1600 - Skilled Crafts 1700 - Services/Maintenance 1800 - Students
- TOTAL

GRAND TOTAL Salaries and Wages







BOARD OF TRUSTEES OF STATE INSTITUTIONS OF HIGHER LEARNING STATE OF MISSISSIPPI

Schedule A-1 Fringe Benefits

Agency: Jackson State University - University Stadium

	Actual Expenses FY Ending 30-Jun-16	Estimated Expenses FY Ending 30-Jun-17	Continuation Required for FY Ending 30-Jun-18
CURRENT POSITIONS:			
 3910 - Employees' Retirement Matching 3920 - FICA Matching 3930 - Workers' Compensation 3940 - Health Insurance Contribution 3950 - Group Life Insurance 3960 - Civil Service (Agriculture Units) 3970 - Unemployment Tax 3980 - Remission of Fees TOTAL Fringe Benefits for Continuing Employees 	58,996 28,656 2,622 26,221 937 0 1,498 <u>936</u> 119,867	55,399 26,908 2,462 24,622 879 0 1,407 <u>879</u> 112,557	55,399 26,908 2,462 24,622 879 0 1,407 <u>879</u> 112,557
ESTIMATED FRINGE BENEFITS REQUIRED FOR NEW POSITIONS FOR FY 2010:			
 3910 - Employees' Retirement Matching 3920 - FICA Matching 3930 - Workers' Compensation 3940 - Health Insurance Contribution 3950 - Group Life Insurance 3960 - Civil Service (Agriculture Units) 3970 - Unemployment Tax 3980 - Remission of Fees TOTAL Fringe Benefits for New Positions 			0 0 0 0 0 0 0 0 0 0 0
REALIGNMENTS, RECLASSIFICATIONS FOR FY 2010:			
 3910 - Employees' Retirement Matching 3920 - FICA Matching 3930 - Workers' Compensation 3940 - Health Insurance Contribution 3950 - Group Life Insurance 3960 - Civil Service (Agriculture Units) 3970 - Unemployment Tax 3980 - Remission of Fees TOTAL Fringe Benefits for Promotions, etc. 			0 0 0 0 0 0 0 0 0 0 0 0
GRAND TOTAL Fringe Benefits	119,867	112,557	112,557
SUBTOTAL SALARIES, WAGES & FRINGE BENEFITS LESS VACANCY RATE TOTAL SALARIES, WAGES & FRINGE BENEFITS	484,625 <u>NA</u> 484,625	464,297 <u>0</u> 464,297	464,297 <u>0</u> 464,297