State of Mississippi Form MBR-1 (2015)

BUDGET REQUEST FOR FISCAL YEAR ENDING JUNE 30, 2018

	J. R. Lynch Street RESS			Dr. Carolyn Meyers CHIEF EXECUTIVE (OFFICER
	Actual Expenses	Estimated Expenses	Requested For	Requested Over/(
. A. PERSONAL SERVICES	June 30,2016	June 30,2017	June 30,2018	AMOUNT	PERCENT
1. Salaries, Wages & Fringe Benefits (Base)	18,029,876	18,029,876	18,029,876	Minociti	TERCERT
a. Additional Compensation	· · · · · · · · · · · · · · · · · · ·				
b. Proposed Vacancy Rate (Dollar Amount)	-	_			
c. Per Diem					
Total Salaries, Wages & Fringe Benefits	18,029,876	18,029,876	18,029,876		
2. Travel	1 201 (11	1 201 (11	1 201 (11		
a. Travel & Subsistence (In-State)	1,201,611	1,201,611	1,201,611		
b. Travel & Subsistence (Out-Of-State) c. Travel & Subsistence (Out-Of-Country)					
Total Travel	1,201,611	1,201,611	1,201,611		
B. CONTRACTUAL SERVICE S (Schedule B)		, , , , , , , , , , , , , , , , , , , ,			
a. Tuition, Rewards & Awards	29,205,591	29,205,591	29,205,591		
b. Communications, Transportation & Utilities	43,619	43,619	43,619		
c. Public Information d. Rents	17,553	17,553	17,553		
	172 405	172 405	172 405		
e. Repairs & Service f. Fees, Professional & Other Services	172,495 2,702,690	172,495 2,702,690	172,495 2,702,690		
g. Other Contractual Services	1,146,699	1,146,699	1,146,699		
h. Data Processing	1,110,077	1,110,077			
i. Other					
Total Contractual Services	33,288,647	33,288,647	33,288,647		
C. COMMODITIES (Schedule C)					
a. Maintenance & Construction Materials & Supplies	172,275	172,275	172,275		
b. Printing & Office Supplies & Materials	577,186	577,186	577,186		
c. Equipment, Repair Parts, Supplies & Accessories					
d. Professional & Scientific Supplies & Materials e. Other Supplies & Materials	465,431 122,291	465,431 122,291	465,431 122,291		
Total Commodities	1,337,183	1,337,183	1,337,183		
D. CAPITAL OUTLAY		_,			
1. Total Other Than Equipment (Schedule D-1)					
2. Equipment (Schedule D-2)b. Road Machinery, Farm & Other Working Equipment					
c. Office Machines, Furniture, Fixtures & Equipment	331,025	331,025	331,025		
d. IS Equipment (Data Processing & Telecommunications)	1,307,182	1,307,182	1,307,182		
e. Equipment - Lease Purchase		-,	-,		
f. Other Equipment	244,269	244,269	244,269		
Total Equipment (Schedule D-2)	1,882,476	1,882,476	1,882,476		
3. Vehicles (Schedule D-3)					
4. Wireless Comm. Devices (Schedule D-4)					
E. SUBSIDIES, LOANS & GRANTS (Schedule E)	4,236,020	4,236,020	4,236,020		
COTAL EXPENDITURES	59,975,813	59,975,813	59,975,813		
I. BUDGET TO BE FUNDED AS FOLLOWS: Cash Balance-Unencumbered					
General Fund Appropriation (Enter General Fund Lapse Below)					
State Support Special Funds					
Federal Funds Other Special Funds (Specify)	58,919,505	58,919,505	58,919,505		
Grant & Contracts - Private	658,281	658,281	658,281		
Grants & Contracts - State	398,027	398,027	398,027		
Less: Estimated Cash Available Next Fiscal Period	50 0FE 0/2	50.055.012	E0.0EE.012		
TOTAL FUNDS (equals Total Expenditures above)	59,975,813	59,975,813	59,975,813		
GENERAL FUND LAPSE			i		
II: PERSONNEL DATA Number of Positions Authorized in Appropriation Bill a.) Perm Full	250	250	250		
b.) Perm Part	250				
c.) T-L Full					
d.) T-L Part					
Average Annual Vacancy Rate (Percentage) a.) Perm Full					
b.) Perm Part					
c.) T-L Full d.) T-L Part					
u. / I-L Falt					

Name of Agency : Jackson State University - Restricted

Specify Funding Sources As Shown Below	FY 2016 Actual Amount	% of Line Item	% of Total Budget	FY 2017 Estimated Amount	% of Line Item	% of Total Budget	FY 2018 Requested Amount	% of Line Item	% of Total Budget
1. General									
State Support Special (Specify) 2. Budget Contingency Fund						-			
3. Education Enhancement Fund			-			-			-
4. Health Care Expendable Fund			-			-			-
•									-
5. Tobacco Control Fund						-			-
6. Capital Expense Fund						_			-
7. Working Cash Stabilization Reserve Fund									
8. Federal Other Special (Specify)	17,712,330	98.24%		17,712,330	98.24%		17,712,330	98.24%	-
9. Grant & Contracts - Private	197,892	1.10%		197,892	1.10%		197,892	1.10%	-
10. Grants & Contracts - State	119,654	0.66%		119,654	0.66%		119,654	0.66%	
11.									
12.									
Total Salaries	18,029,876		30.06%	18,029,876		30.06%	18,029,876		30.0
1. General State Support Special (Specify)									
2. Budget Contingency Fund						-			
3. Education Enhancement Fund									
						-			
4. Health Care Expendable Fund						-			
5. Tobacco Control Fund									-
6. Capital Expense Fund									
7. Working Cash Stabilization Reserve Fund									
8. Federal Other Special (Specify)	1,180,448	98.24%		1,180,448	98.24%		1,180,448	98.24%	
9. Grant & Contracts - Private	13,189	1.10%		13,189	1.10%		13,189	1.10%	
10. Grants & Contracts - State	7,974	0.66%		7,974	0.66%		7,974	0.66%	
11.									
12.									1
Total Travel	1,201,611		2.00%	1,201,611		2.00%	1,201,611		2.0
1. General	1,201,011		10070	1,201,011		210070	1,201,011		
State Support Special (Specify)									
2. Budget Contingency Fund									
3. Education Enhancement Fund									
4. Health Care Expendable Fund									
5. Tobacco Control Fund						-			
			-						-
6. Capital Expense Fund			-			-			-
7. Working Cash Stabilization Reserve Fund	22 702 250	00.040/		22 702 250	00.040/	_	22 702 250	00.040/	-
8. Federal Other Special (Specify)	32,702,359	98.24%		32,702,359	98.24%		32,702,359	98.24%	
9. Grant & Contracts - Private	365,369	1.10%		365,369	1.10%		365,369	1.10%	-
10. Grants & Contracts - State	220,919	0.66%		220,919	0.66%		220,919	0.66%	
11.									
12.									
Total Contractual	33,288,647		55.50%	33,288,647		55.50%	33,288,647		55.50
1. General State Support Special (Specify)									
2. Budget Contingency Fund								1	
3. Education Enhancement Fund	+								
4. Health Care Expendable Fund	+								-
5. Tobacco Control Fund									
6. Capital Expense Fund	1								
6. Capital Expense Fund 7. Working Cash Stabilization Reserve Fund				1,313,632	98.24%		1,313,632	98.24%	
	1,313,632	98.24%							
7. Working Cash Stabilization Reserve Fund	1,313,632 14,677	98.24% 1.10%		14,677	1.10%		14,677	1.10%	
7. Working Cash Stabilization Reserve Fund 8. Federal Other Special (Specify)					1.10% 0.66%		14,677 8,874	1.10% 0.66%	
7. Working Cash Stabilization Reserve Fund 8. Federal Other Special (Specify) 9. Grant & Contracts - Private	14,677	1.10%		14,677					
7. Working Cash Stabilization Reserve Fund 8. Federal Other Special (Specify) 9. Grant & Contracts - Private 10. Grants & Contracts - State	14,677	1.10%		14,677					

Page	2
------	---

Name of Agency : Jackson State University - Restricted

Specify Funding Sources As Shown Below	FY 2016 Actual Amount	% of Line Item	% of Total Budget	FY 2017 Estimated Amount	% of Line Item	% of Total Budget	FY 2018 Requested Amount	% of Line Item	% of Total Budget
1. General State Support Special (Specify)									
2. Budget Contingency Fund			-						
3. Education Enhancement Fund						-			
4. Health Care Expendable Fund									
5. Tobacco Control Fund			-						
			-						
6. Capital Expense Fund						-			
7. Working Cash Stabilization Reserve Fund									
8. Federal Other Special (Specify)			-						
9. Grant & Contracts - Private			-						
10. Grants & Contracts - State			-						
11.									
12.									
Total Capital Other Than Equipment									
1. General									
State Support Special (Specify) 2. Budget Contingency Fund									
3. Education Enhancement Fund			-						
			-						
4. Health Care Expendable Fund									
5. Tobacco Control Fund			-			-			
6. Capital Expense Fund						-			
7. Working Cash Stabilization Reserve Fund									
8. Federal Other Special (Specify)	1,849,321	98.24%	-	1,849,321	98.24%		1,849,321	98.24%	
9. Grant & Contracts - Private	20,662	1.10%	-	20,662	1.10%		20,662	1.10%	
10. Grants & Contracts - State	12,493	0.66%		12,493	0.66%		12,493	0.66%	
11.									
12.									
Total Capital Equipment	1,882,476		3.14%	1,882,476		3.14%	1,882,476		3.149
1. General									
State Support Special (Specify)						-			
2. Budget Contingency Fund									
			-			-			
3. Education Enhancement Fund									
 Education Enhancement Fund Health Care Expendable Fund 									
4. Health Care Expendable Fund						-			
 Health Care Expendable Fund Tobacco Control Fund 									
 4. Health Care Expendable Fund 5. Tobacco Control Fund 6. Capital Expense Fund 7. Working Cash Stabilization Reserve Fund 9. Foduct 						•			
 Health Care Expendable Fund Tobacco Control Fund Capital Expense Fund Working Cash Stabilization Reserve Fund 									
4. Health Care Expendable Fund 5. Tobacco Control Fund 6. Capital Expense Fund 7. Working Cash Stabilization Reserve Fund 8. Federal Other Special (Specify)									
4. Health Care Expendable Fund 5. Tobacco Control Fund 6. Capital Expense Fund 7. Working Cash Stabilization Reserve Fund 8. Federal Other Special (Specify) 9. Grant & Contracts - Private			-						
4. Health Care Expendable Fund 5. Tobacco Control Fund 6. Capital Expense Fund 7. Working Cash Stabilization Reserve Fund 8. Federal Other Special (Specify) 9. Grant & Contracts - Private 10. Grants & Contracts - State			- - - - - - - - - - - - - - - - - - -						
4. Health Care Expendable Fund 5. Tobacco Control Fund 6. Capital Expense Fund 7. Working Cash Stabilization Reserve Fund 8. Federal Other Special (Specify) 9. Grant & Contracts - Private 10. Grants & Contracts - State 11.									
4. Health Care Expendable Fund 5. Tobacco Control Fund 6. Capital Expense Fund 7. Working Cash Stabilization Reserve Fund 8. Federal Other Special (Specify) 9. Grant & Contracts - Private 10. Grants & Contracts - State 11. 12. Total Vehicles 1. General									
4. Health Care Expendable Fund 5. Tobacco Control Fund 6. Capital Expense Fund 7. Working Cash Stabilization Reserve Fund 8. Federal Other Special (Specify) 9. Grant & Contracts - Private 10. Grants & Contracts - State 11. 12. Total Vehicles 1. General State Support Special (Specify)			-						
4. Health Care Expendable Fund 5. Tobacco Control Fund 6. Capital Expense Fund 7. Working Cash Stabilization Reserve Fund 8. Federal Other Special (Specify) 9. Grant & Contracts - Private 10. Grants & Contracts - State 11. 12. Total Vehicles 1. General State Support Special (Specify) 2. Budget Contingency Fund			-						
4. Health Care Expendable Fund 5. Tobacco Control Fund 6. Capital Expense Fund 7. Working Cash Stabilization Reserve Fund 8. Federal Other Special (Specify) 9. Grant & Contracts - Private 10. Grants & Contracts - State 11. 12. Total Vehicles 1. GeneralState Support Special (Specify) 2. Budget Contingency Fund 3. Education Enhancement Fund			-						
4. Health Care Expendable Fund 5. Tobacco Control Fund 6. Capital Expense Fund 7. Working Cash Stabilization Reserve Fund 8. Federal Other Special (Specify) 9. Grant & Contracts - Private 10. Grants & Contracts - State 11. 12. Total Vehicles 1. General State Support Special (Specify) 2. Budget Contingency Fund			-						
4. Health Care Expendable Fund 5. Tobacco Control Fund 6. Capital Expense Fund 7. Working Cash Stabilization Reserve Fund 8. Federal Other Special (Specify) 9. Grant & Contracts - Private 10. Grants & Contracts - State 11. 12. Total Vehicles 1. GeneralState Support Special (Specify) 2. Budget Contingency Fund 3. Education Enhancement Fund									
4. Health Care Expendable Fund 5. Tobacco Control Fund 6. Capital Expense Fund 7. Working Cash Stabilization Reserve Fund 8. Federal Other Special (Specify) 9. Grant & Contracts - Private 10. Grants & Contracts - State 11. 12. Total Vehicles 1. General State Support Special (Specify) 2. Budget Contingency Fund 3. Education Enhancement Fund 4. Health Care Expendable Fund									
4. Health Care Expendable Fund 5. Tobacco Control Fund 6. Capital Expense Fund 7. Working Cash Stabilization Reserve Fund 8. Federal Other Special (Specify) 9. Grant & Contracts - Private 10. Grants & Contracts - State 11. 12. Total Vehicles 1. General State Support Special (Specify) 2. Budget Contingency Fund 3. Education Enhancement Fund 4. Health Care Expendable Fund 5. Tobacco Control Fund									
4. Health Care Expendable Fund 5. Tobacco Control Fund 6. Capital Expense Fund 7. Working Cash Stabilization Reserve Fund 8. Federal Other Special (Specify) 9. Grant & Contracts - Private 10. Grants & Contracts - State 11. 12. Total Vehicles 1. General State Support Special (Specify) 2. Budget Contingency Fund 3. Education Enhancement Fund 4. Health Care Expendable Fund 5. Tobacco Control Fund 6. Capital Expense Fund 7. Working Cash Stabilization Reserve Fund									
4. Health Care Expendable Fund 5. Tobacco Control Fund 6. Capital Expense Fund 7. Working Cash Stabilization Reserve Fund 8. Federal Other Special (Specify) 9. Grant & Contracts - Private 10. Grants & Contracts - State 11. 12. Total Vehicles 1. General State Support Special (Specify) 2. Budget Contingency Fund 3. Education Enhancement Fund 4. Health Care Expendable Fund 5. Tobacco Control Fund 6. Capital Expense Fund 7. Working Cash Stabilization Reserve Fund									
4. Health Care Expendable Fund 5. Tobacco Control Fund 6. Capital Expense Fund 7. Working Cash Stabilization Reserve Fund 8. Federal Other Special (Specify) 9. Grant & Contracts - Private 10. Grants & Contracts - State 11. 12. Total Vehicles 1. General State Support Special (Specify) 2. Budget Contingency Fund 3. Education Enhancement Fund 4. Health Care Expendable Fund 5. Tobacco Control Fund 6. Capital Expense Fund 7. Working Cash Stabilization Reserve Fund 8. Federal Other Special (Specify) 9. Grant & Contracts - Private									
4. Health Care Expendable Fund 5. Tobacco Control Fund 6. Capital Expense Fund 7. Working Cash Stabilization Reserve Fund 8. Federal Other Special (Specify) 9. Grant & Contracts - Private 10. Grants & Contracts - State 11. 12. Total Vehicles 1. General State Support Special (Specify) 2. Budget Contingency Fund 3. Education Enhancement Fund 4. Health Care Expendable Fund 5. Tobacco Control Fund 6. Capital Expense Fund 7. Working Cash Stabilization Reserve Fund 8. Federal Other Special (Specify)									
4. Health Care Expendable Fund 5. Tobacco Control Fund 6. Capital Expense Fund 7. Working Cash Stabilization Reserve Fund 8. Federal Other Special (Specify) 9. Grant & Contracts - Private 10. Grants & Contracts - State 11. 12. Total Vehicles 1. General State Support Special (Specify) 2. Budget Contingency Fund 3. Education Enhancement Fund 4. Health Care Expendable Fund 5. Tobacco Control Fund 6. Capital Expense Fund 7. Working Cash Stabilization Reserve Fund 8. Federal Other Special (Specify) 9. Grant & Contracts - Private 10. Grants & Contracts - Private 10. Grants & Contracts - State									
4. Health Care Expendable Fund 5. Tobacco Control Fund 6. Capital Expense Fund 7. Working Cash Stabilization Reserve Fund 8. Federal Other Special (Specify) 9. Grant & Contracts - Private 10. Grants & Contracts - State 11. 12. Total Vehicles 1. General State Support Special (Specify) 2. Budget Contingency Fund 3. Education Enhancement Fund 4. Health Care Expendable Fund 5. Tobacco Control Fund 6. Capital Expense Fund 7. Working Cash Stabilization Reserve Fund 8. Federal Other Special (Specify) 9. Grant & Contracts - Private 10. Grants & Contracts - Private 10. Grants & Contracts - State									

Name of Agency : Jackson State University - Restricted

Specify Funding Sources As Shown Below	FY 2016 Actual Amount	% of Line Item	% of Total Budget	FY 2017 Estimated Amount	% of Line Item	% of Total Budget	FY 2018 Requested Amount	% of Line Item	% of Total Budget
1. General State Support Special (Specify)									
2. Budget Contingency Fund									
3. Education Enhancement Fund									
4. Health Care Expendable Fund									
5. Tobacco Control Fund									
6. Capital Expense Fund									
7. Working Cash Stabilization Reserve Fund									
8. Federal Other Special (Specify)	4,161,415	98.24%		4,161,415	98.24%		4,161,415	98.24%	
9. Grant & Contracts - Private	46,492	1.10%		46,492	1.10%		46,492	1.10%	
10. Grants & Contracts - State	28,113	0.66%		28,113	0.66%		28,113	0.66%	
11.									
12.									
Total Subsidies	4,236,020		7.06%	4,236,020		7.06%	4,236,020		7.06%
1. General									
State Support Special (Specify)			-			-			
2. Budget Contingency Fund									
3. Education Enhancement Fund			-			-			-
4. Health Care Expendable Fund			-						
5. Tobacco Control Fund			-			_			
6. Capital Expense Fund			-						
7. Working Cash Stabilization Reserve Fund									
8. Federal Other Special (Specify)	58,919,505	98.24%		58,919,505	98.24%	-	58,919,505	98.24%	
Other Special (Specify)							650 201		
9. Grant & Contracts - Private	658,281	1.10%	-	658,281	1.10%		658,281	1.10%	
9. Grant & Contracts - Private 10. Grants & Contracts - State		1.10% 0.66%		658,281 398,027	1.10% 0.66%		398,027	0.66%	
9. Grant & Contracts - Private 10. Grants & Contracts - State 11.	658,281		-	,		-	,		-
9. Grant & Contracts - Private 10. Grants & Contracts - State	658,281		-	,			,		-

Jackson State University - Restricted (263-02)

Name of Agency

S. STATE SUPPORT SPECIAL FUNDS		(1) Actual Revenues	(2) Estimated Revenues	(3) Requested Revenues
Source (Fund Number)	Detailed Description of Source	FY 2016	FY 2017	FY 2018
	Cash Balance-Unencumbered			
Budget Contingency Fund	BCF - Budget Contingency Fund			
Education Enhancement Fund	EEF - Education Enhancement Fund			
Health Care Expendable Fund	HCEF - Health Care Expendable Fund			
Tobacco Control Fund	TCF - Tobacco Control Fund			
Capital Expense Fund	CEF - Capital Expense Fund			
Working Cash Stabilization Reserve Fund	WCSRF - Working Cash Stabilization Reserve Fund			
	State Support Special Fund TOTAL			
STATE SUPPORT SPECIAL FUND LAP	SE			

A. FEDERAL FUNDS *		Ma	entage itch rement	(1) Actual Revenues	(2) Estimated Revenues	(3) Requested Revenues
Source (Fund Number)	Detailed Description of Source	FY 2017	FY 2018	FY 2016	FY 2017	FY 2018
	Cash Balance-Unencumbered					
Federal ()	Restricted			58,919,505	58,919,505	58,919,505
	Federal Fund TOTAL			58,919,505	58,919,505	58,919,505

B. OTHER SPECIAL FUNDS (NON-FED'L) Source (Fund Number)	Detailed Description of Source	(1) Actual Revenues FY 2016	(2) Estimated Revenues FY 2017	(3) Requested Revenues FY 2018
	Cash Balance-Unencumbered			
Grant & Contracts - Private ()	Restricted	658,281	658,281	658,281
Grants & Contracts - State ()	Restricted	398,027	398,027	398,027
	Other Special Fund TOTAL	1,056,308	1,056,308	1,056,308

SECTIONS S + A + B TOTAL 59,975,813 59,975,813 59,975,813

C. TREASURY FUND/BANK ACCOUNTS *			(1) Reconciled	(2)	(3)
	Fund/Account		Balance	Balance	Balance
Name of Fund/Account	Number	Name of Bank (If Applicable)	as of 6/30/16	as of 6/30/17	as of 6/30/18

* Any non-federal funds that have restricted uses must be identified and narrative of restrictions attached.

NARRATIVE OF SPECIAL FUNDS DETAIL AND TREASURY FUND/BANK ACCOUNTS

Jackson State University - Restricted (263-02)

Name of Agency

FEDERAL FUNDS

Annual Operating Budget for Restricted

OTHER SPECIAL FUNDS

Annual Operating Budget for Restricted

TREASURY FUND / BANK

Jackson State University - Restricted (263-02)

Name of Agency

SUMMARY OF ALL PROGRAMS

Program

			FY 2016 Actual		
	(1)	(2)	(3)	(4)	(5)
	General	State Support Special	Federal	Other Special	Total
Salaries,Wages & Fringe			17,712,330	317,546	18,029,876
Travel			1,180,448	21,163	1,201,611
Contractual Services			32,702,359	586,288	33,288,647
Commodities			1,313,632	23,551	1,337,183
Other Than Equipment					
Equipment			1,849,321	33,155	1,882,476
Vehicles					
Wireless Communication Devices					
Subsidies, Loans & Grants			4,161,415	74,605	4,236,020
Total			58,919,505	1,056,308	59,975,813
No. of Positions (FTE)	250.00				250.00

			FY 2017 Estimated		
-	(6)	(7)	(8)	(9)	(10)
	General	State Support Special	Federal	Other Special	Total
Salaries,Wages & Fringe			17,712,330	317,546	18,029,876
Travel			1,180,448	21,163	1,201,611
Contractual Services			32,702,359	586,288	33,288,647
Commodities			1,313,632	23,551	1,337,183
Other Than Equipment					
Equipment			1,849,321	33,155	1,882,476
Vehicles					
Wireless Communication Devices					
Subsidies, Loans & Grants			4,161,415	74,605	4,236,020
Total			58,919,505	1,056,308	59,975,813
No. of Positions (FTE)	250.00				250.00

	FY 2018 Increase/Decrease for Continuation						
-	(11)	(12)	(13)	(14)	(15)		
	General	State Support Special	Federal	Other Special	Total		
Salaries,Wages & Fringe							
Travel							
Contractual Services							
Commodities							
Other Than Equipment							
Equipment							
Vehicles							
Wireless Communication Devices							
Subsidies, Loans & Grants							
Total							
No. of Positions (FTE)							

Note: FY2018 Total Request = FY2017 Estimated + FY2018 Incr(Decr) for Continuation + FY2018 Expansion/Reduction of Existing Activities + FY2018 New Activities.

Jackson State University - Restricted (263-02)

Name of Agency

SUMMARY OF ALL PROGRAMS
Program

	FY 2018 Expansion/Reduction of Existing Activities						
	(16)	(17)	(18)	(19)	(20)		
	General	State Support Special	Federal	Other Special	Total		
Salaries,Wages & Fringe							
Travel							
Contractual Services							
Commodities							
Other Than Equipment							
Equipment							
Vehicles							
Wireless Communication Devices							
Subsidies, Loans & Grants							
Total							
No. of Positions (FTE)							

	FY 2018 New Activities (*)					
	(21)	(22)	(23)	(24)	(25)	
	General	State Support Special	Federal	Other Special	Total	
Salaries, Wages & Fringe						
Travel						
Contractual Services						
Commodities						
Other Than Equipment						
Equipment						
Vehicles						
Wireless Communication Devices						
Subsidies, Loans & Grants						
Total						
No. of Positions (FTE)						

		1	FY 2018 Total Request		
	(26)	(27)	(28)	(29)	(30)
	General	State Support Special	Federal	Other Special	Total
Salaries,Wages & Fringe			17,712,330	317,546	18,029,876
Travel			1,180,448	21,163	1,201,611
Contractual Services			32,702,359	586,288	33,288,647
Commodities			1,313,632	23,551	1,337,183
Other Than Equipment					
Equipment			1,849,321	33,155	1,882,476
Vehicles					
Wireless Communication Devices					
Subsidies, Loans & Grants			4,161,415	74,605	4,236,020
Total			58,919,505	1,056,308	59,975,813
No. of Positions (FTE)	250.00				250.00

SUMMARY OF PROGRAMS FORM MBR-1-03sum

Jackson State University - Restricted (263-02)

Name of Agency

FUNDING REQUESTED FISCAL YEAR 2018

	PROGRAM	GENERAL	ST. SUPP. SPECIAL	FEDERAL	OTHER SPECIAL	TOTAL
1	. RESEARCH			58,919,505	1,056,308	59,975,813
	Summary of All Programs			58,919,505	1,056,308	59,975,813

Program 1 of 1

Jackson State University - Restricted (263-02)

Name of Agency

		FY 2016 Actual						
	(1)	(2)	(3)	(4)	(5)			
	General	State Support Special	Federal	Other Special	Total			
Salaries,Wages & Fringe			17,712,330	317,546	18,029,876			
Travel			1,180,448	21,163	1,201,611			
Contractual Services			32,702,359	586,288	33,288,647			
Commodities			1,313,632	23,551	1,337,183			
Other Than Equipment								
Equipment			1,849,321	33,155	1,882,476			
Vehicles								
Wireless Communication Devices								
Subsidies, Loans & Grants			4,161,415	74,605	4,236,020			
Total			58,919,505	1,056,308	59,975,813			
No. of Positions (FTE)	250.00				250.00			

		FY 2017 Estimated						
	(6)	(7)	(8)	(9)	(10)			
	General	State Support Special	Federal	Other Special	Total			
Salaries,Wages & Fringe			17,712,330	317,546	18,029,876			
Travel			1,180,448	21,163	1,201,611			
Contractual Services			32,702,359	586,288	33,288,647			
Commodities			1,313,632	23,551	1,337,183			
Other Than Equipment								
Equipment			1,849,321	33,155	1,882,476			
Vehicles								
Wireless Communication Devices								
Subsidies, Loans & Grants			4,161,415	74,605	4,236,020			
Total			58,919,505	1,056,308	59,975,813			
No. of Positions (FTE)	250.00				250.00			

	FY 2018 Increase/Decrease for Continuation						
	(11)	(12)	(13)	(14)	(15)		
	General	State Support Special	Federal	Other Special	Total		
Salaries,Wages & Fringe							
Travel							
Contractual Services							
Commodities							
Other Than Equipment							
Equipment							
Vehicles							
Wireless Communication Devices							
Subsidies, Loans & Grants							
Total							
No. of Positions (FTE)							

Note: FY2018 Total Request = FY2017 Estimated + FY2018 Incr(Decr) for Continuation + FY2018 Expansion/Reduction of Existing Activities + FY2018 New Activities.

RESEARCH

Program

CONTINUATION AND EXPANDED REQUEST

Program 1 of 1 RESEARCH

Jackson State University - Restricted (263-02)

Name of Agency

Program

		FY 2018 Expan	sion/Reduction of Exis	sting Activities	
	(16)	(17)	(18)	(19)	(20)
	General	State Support Special	Federal	Other Special	Total
Salaries,Wages & Fringe					
Travel					
Contractual Services					
Commodities					
Other Than Equipment					
Equipment					
Vehicles					
Wireless Communication Devices					
Subsidies, Loans & Grants					
Total					
No. of Positions (FTE)					

		FY 2018 New Activities (*)						
	(21)	(22)	(23)	(24)	(25)			
	General	State Support Special	Federal	Other Special	Total			
Salaries,Wages & Fringe								
Travel								
Contractual Services								
Commodities								
Other Than Equipment								
Equipment								
Vehicles								
Wireless Communication Devices								
Subsidies, Loans & Grants								
Total								
No. of Positions (FTE)								

		FY 2018 Total Request						
	(26)	(27)	(28)	(29)	(30)			
	General	State Support Special	Federal	Other Special	Total			
Salaries,Wages & Fringe			17,712,330	317,546	18,029,876			
Travel			1,180,448	21,163	1,201,611			
Contractual Services			32,702,359	586,288	33,288,647			
Commodities			1,313,632	23,551	1,337,183			
Other Than Equipment								
Equipment			1,849,321	33,155	1,882,476			
Vehicles								
Wireless Communication Devices								
Subsidies, Loans & Grants			4,161,415	74,605	4,236,020			
Total			58,919,505	1,056,308	59,975,813			
No. of Positions (FTE)	250.00				250.00			

Note: FY2018 Total Request = FY2017 Estimated + FY2018 Incr(Decr) for Continuation + FY2018 Expansion/Reduction of Existing Activities + FY2018 New Activities.

Jackson State University - Restricted

1 - RESEARCH

Program Name

Name of Agency

FY 2017 Appropriated 18,029,876	Escalations By DFA	Non-Recurring	Total Funding	FY 2018 Total		
	DEA					1
10 020 074	DFA	Items	Change	Request		
18,029,876				18,029,876		
17,712,330				17,712,330		
317,546				317,546		
1,201,611				1,201,611		
1,180,448				1,180,448		
21,163				21,163		
33,288,647				33,288,647		
32,702,359				32,702,359		
586,288				586,288		
1,337,183				1,337,183		[
1,313,632				1,313,632		
1.882.476				1.882.476		
,,				,,		
1.849.321				1.849.321		
						+
				,		
4,236,020				4,236,020		
1,230,020				1,230,020		
4,161,415				4,161,415		
						
	317,546 1,201,611 1,180,448 21,163 33,288,647 32,702,359 586,288 1,337,183 1,313,632 23,551 1,882,476 1,882,476 1,882,476 4,236,020 4,161,415 74,605	317,546 1,201,611 1,180,448 21,163 33,288,647 33,288,647 32,702,359 586,288 1,313,632 23,551 1,882,476 1,849,321 33,155 4,236,020 4,161,415	317,546	317,546	317,546 317,546 1,201,611 1,201,611 1,180,448 1,180,448 21,163 21,163 33,288,647 33,288,647 32,702,359 32,702,359 586,288 586,288 1,337,183 1,337,183 1,313,632 23,551 23,551 23,551 1,882,476 1,882,476 1,882,476 1,882,476 1,849,321 1,849,321 1,849,321 33,155 33,155 33,155 4,236,020 4,236,020 4,161,415 4,161,415	317,546 317,546 1,201,611 1,201,611 1,180,448 1,180,448 21,163 21,163 33,288,647 33,288,647 32,702,359 32,702,359 586,288 586,288 1,337,183 1,337,183 1,313,632 1,313,632 23,551 23,551 1,882,476 1,882,476 1,882,476 1,882,476 1,849,321 33,155 33,155 33,155 4,161,415 4,161,415 4,161,415 74,605

FUNDING

GENERAL FUNDS					
ST. SUP .SPCL FUNDS					
FEDERAL FUNDS	58,919,505		58,919,505		
OTHER SP. FUNDS	1,056,308		1,056,308		
TOTAL	59,975,813		59,975,813		

POSITIONS

GENERAL FTE	250.00		250.00		
ST. SUP. SPCL. FTE					
FEDERAL FTE					
OTHER SP. FTE					
TOTAL	250.00		250.00		

PRIORITY LEVEL :

PROGRAM NARRATIVE

Program Data Collected in Accordance with the Mississippi Performance Budget and Strategic Planning Act of 1994 (To Accompany Form MBR-1-03)

Jackson State University - Restricted

Name of Agency

1 - RESEARCH

Program Name

I. Program Description: {Description}

II. Program Objective: {Objective}

Elements of Quality Program Design

For the Evaluation of Requests to Fund New Programs or New Activity in an Existing Program (To Accompany Form MBR-1-03A)

PROGRAM PERFORMANCE INDICATORS AND MEASURES

Program Data Collected in Accordance with the Mississippi Performance Budget and Strategic Planning Act of 1994

Form MBR1-03PC PROGRAM 3% GENERAL FUND REDUCTION AND NARRATIVE EXPLANATION

Jackson State University - Restricted (263-02)

Total Funds Reduced Amount Reduced Funding Amount REDUCED	F	iscal Year 2017 Fundin	ıg	FY 2017 GF PERCENT
	Total Funds	Reduced Amount	Reduced Funding	

Program Name: (1) RESE	ARCH			
General				
State Sup	port Special			
Federal		58,919,505	58	919,505
Other Spe	cial	1,056,308	1,	056,308
TOTAL		59,975,813	59	975,813
Jarrative Explanation:	I		L	

Narrative Explanation:

Program Name:	Program Name: (99) Summary of All Programs								
	General								
	State Support Special								
	Federal	58,919,505		58,919,505					
	Other Special	1,056,308		1,056,308					
	TOTAL	59,975,813		59,975,813					

Jackson State University - Restricted (263-02)

Name of Agency

- A. Explain Rate and manner in which board members are reimbursed:
- B. Estimated number of meetings FY 2017:
- C. Names of Members

City, Town, Residence

Appointed By

Date of Appointment Length of Term

Identify Statutory Authority (Code Section or Executive Order Number)*

*If Executive Order, please attach copy.

SCHEDULE B CONTRACTUAL SERVICES

Jackson State University - Restricted (263-02)

MINOR OBJECT OF EXPENDITURE	(1) Actual Expenses FY Ending June 30, 2016	(2) Estimated Expenses FY Ending June 30, 2017	(3) Requested for FY Ending June 30, 2018
A. Tuition, Rewards & Awards (61050xxx-61080xxx)	r		
5110 Grants	29,205,591	29,205,591	29,205,591
Total	29,205,591	29,205,591	29,205,591
B. Transportation & Utilities (61100xxx-61200xxx)			
5210 Postage, Box Rent, etc	20,189	20,189	20,189
5220 Telephone - Basic Line Charge	6,925	6,925	6,925
5230 Telephone - Long Distance Service	117	117	117
5240 Telephone Installation and Maintenance	12,168	12,168	12,168
5250 Cable	4,220	4,220	4,220
Total	43,619	43,619	43,619
C. Public Information (61300xxx-61310xxx)			
5410 Advertising	3,924	3,924	3,924
5420 Publicity and Public Inforamtion	13,629	13,629	13,629
Total	17,553	17,553	17,553
D. Rents (61400xxx-61490xxx)			
5510 Building & Floor Space			
5530 Office Equipment			
5535 Rental of Computer Software			
5540 Rental of EDP and Computer Equipment			
5590 Other Rents			
Total			
E. Repairs & Service (61500xxx)	•	•	
5630 Repair and Service Farm Equipment	74,218	74,218	74,218
5660	98,277	98,277	98,277
Total	172,495	172,495	172,495
F. Fees, Professional & Other Services (61600xxx-61699xxx)		L. C.	
5780 Consultant Expense Reimbursement	85,428	85,428	85,428
5781 Consultant Fees	1,222,069	1,222,069	1,222,069
5790 Other Professional Fees and Services	642,801	642,801	642,801
5795 Pymt to Subcontract	752,392	752,392	752,392
Total	2,702,690	2,702,690	2,702,690
G. Other Contractual Services (61700xxx-61790xxx, 61900xxx)	· · ·	I	
5820 Dues	78,514	78,514	78,514

SCHEDULE B CONTRACTUAL SERVICES

Jackson State University - Restricted (263-02)

MINOR OBJECT OF EXPENDITURE	(1) Actual Expenses FY Ending June 30, 2016	(2) Estimated Expenses FY Ending June 30, 2017	(3) Requested for FY Ending June 30, 2018
5840 Subscriptions	45,773	45,773	45,773
5860 Employee Recruitment Costs	2,358	2,358	2,358
5870 Computer Software Acquisitions	228,008	228,008	228,008
5880 Computer Software Maintenance	83,028	83,028	83,028
5890 Other Contractual Services	709,018	709,018	709,018
Total	1,146,699	1,146,699	1,146,699
Grand Total			
(Enter on Line 1-B of Form MBR-1)	33,288,647	33,288,647	33,288,647
Funding Summary:			
General Funds			
State Support Special Funds			
Federal Funds	32,702,359	32,702,359	32,702,359
Other Special Funds	586,288	586,288	586,288
Total Funds	33,288,647	33,288,647	33,288,647

Jackson State University - Restricted (263-02)

MINOR OBJECT OF EXPENDITURE	(1) Actual Expenses FY Ending June 30, 2016	(2) Estimated Expenses FY Ending June 30, 2017	(3) Requested for FY Ending June 30, 2018
A. Maintenance & Constr. Materials & Supplies (62000xxx, 62015	xxx)		
6020 Building Construction Supplies	172,275	172,275	172,275
6040 Hardware, Plumbing, and Electrical Supplies	. ,	. ,	· , · -
Total	172,275	172,275	172,275
B. Printing & Office Supplies & Materials (62010xxx, 62085xxx, 62	<u>1</u> 2100xxx, 62125xxx, 62400xxx)		
6110 Printing, Binding & Padding	154,495	154,495	154,495
6120 Duplication and Reproduction	705	705	705
6130 Office Supplies and Material	364,783	364,783	364,783
6140 Purchased Instructional Material	57,203	57,203	57,203
Total	577,186	577,186	577,186
C. Equipment Repair Parts, Supplies & Acces. (62050xxx, 62072x)	xx, 62110xxx, 62115xxx, 62120xx	x, 62130xxx)	
6210 Fuels-Gasoline			
6220 Lubricating Oils and Greases			
6230 Tires and Tubes			
Total			
D. Professional & Sci. Supplies and Materials (62025xxx, 62030xxx	x, 62070xxx, 62095xxx, 62105xxx))	
6310 Laboratory and Testing Supplies	465,431	465,431	465,431
Total	465,431	465,431	465,431
E. Other Supplies & Materials (62005xxx, 62020xxx, 62035xxx, 62 62135xxx, 62140xxx, 62405xxx, 62415xxx, 62500xxx-62999xxx)	040xxx, 62045xxx, 62060xxx, 620	65xxx, 62075xxx-62080xx	xx, 62090xxx,
6410 Small Tools			
6430 Clothes and Dry Goods for Persons	5,800	5,800	5,800
6440 Food for Persons	116,491	116,491	116,491
Total	122,291	122,291	122,291
Grand Total			
(Enter on Line 1-C of Form MBR-1)	1,337,183	1,337,183	1,337,183
Funding Summary:			
General Funds			
State Support Special Funds			
Federal Funds	1,313,632	1,313,632	1,313,632
Other Special Funds	23,551	23,551	23,551
Total Funds	1,337,183	1,337,183	1,337,183

SCHEDULE D-1 CAPITAL OUTLAY OTHER THAN EQUIPMENT

Jackson State University - Restricted (263-02)

Name of Agency			
MINOR OBJECT OF EXPENDITURE	(1) Actual Expenses FY Ending June 30, 2016	(2) Estimated Expenses FY Ending June 30, 2017	(3) Requested for FY Ending June 30, 2018
Grand Total	1		
(Enter on Line 1-D-1 of Form MBR-1)			
Funding Summary:			
General Funds			
State Support Special Funds			
Federal Funds			
Other Special Funds			
Total Funds			

SCHEDULE D-2 CAPITAL OUTLAY EQUIPMENT

Jackson State University - Restricted (263-02)

	Act. FY Ending June 30, 2016		Est. FY Ending June 30, 2017		Req. FY Ending June 30, 2018	
EQUIPMENT BY ITEM	No. of Units	Total Cost	No. of Units	Total Cost	No. of Units	Total Cost

8210 Office Machines, Furniture, Fixtures & Equip	1	331,025	1	331,025	1	331,025
Total		331,025		331,025	331,02	
D. IS Equipment (DP & Telecommunications) (63200100)					
8250 Data Processing Equipment	1	1,177,400	1	1,177,400	1	1,177,400
8260 Radio and Television Equipment	1	44,087	1	44,087	1	44,08
Other Data Processing Equipment	1	85,695	1	85,695	1	85,693
Total		1,307,182		1,307,182	•	1,307,182
F. Other Equipment (63200100)						
8270 Medical Equipment	1	160,324	1	160,324	1	160,324
8290 Other Equipment	1	83,945	1	83,945	1	83,945
Total		244,269	244,269			244,269
Grand Total						
(Enter on Line 1-D-2 of Form MBR-1)		1,882,476		1,882,476		1,882,476
Funding Summary:						
General Funds						
State Support Special Funds						
Federal Funds	1,849,321		1,849,321			1,849,32
Other Special Funds	33,155		33,155			33,155
Total Funds		1,882,476		1,882,476		1,882,47

SCHEDULE D-3 PASSENGER/WORK VEHICLES

Jackson State University - Restricted (263-02)

Name of Agency							
	Vehicle	Act. FY Ending June 30, 2016		Est. FY Ending June 30, 2017		Req. FY Ending June 30, 2018	
MINOR OBJECT OF EXPENDITURE	Inventory June 30, 2016	No. of Units	Total Cost	No. of Units	Total Cost	No. of Units	Total Cost
GRAND TOTAL							
(Enter on Line 1-D-3 of Form MBR-1)							
Funding Summary:							

General Funds		
State Support Special Funds		
Federal Funds		
Other Special Funds		
Total Funds		

SCHEDULE D-4 WIRELESS COMMUNICATION DEVICES

Jackson State University - Restricted (263-02)

	Device	Act. FY	Ending June 30, 2016	Est. FY	Ending June 30, 2017	Req. FY	Ending June 30, 2018
MINOR OBJECT OF EXPENDITURE	Inventory June 30, 2016	No. of Devices	Actual Cost	No. of Devices	Estimated Cost	No. of Devices	Requested Cost

Grand Total		
(Enter on Line 1-D-4 of Form MBR-1)		
Funding Summary:		
General Funds		
State Support Special Funds		
Federal Funds		
Other Special Funds		
Total Funds		

SCHEDULE E SUBSIDIES, LOANS & GRANTS

Jackson State University - Restricted (263-02)

MINOR OBJECT OF EXPENDITURE	(1)	(2)	(3)
	Actual Expenses	Estimated Expenses	Requested for
	FY Ending	FY Ending	FY Ending
	June 30, 2016	June 30, 2017	June 30, 2018

E. Other (67000xxx-67019xxx, 67021xxx-67199xxx, 67998xxx, 68500xxx-68860xxx, 70045xxx-70080xxx, 80000xxx-80500xxx)							
	4,236,020	4,236,020	4,236,020				
Total	4,236,020	4,236,020	4,236,020				
Grand Total							
(Enter on Line 1-E of Form MBR-1)	4,236,020	4,236,020	4,236,020				
Funding Summary:							
General Funds							
State Support Special Funds							
Federal Funds	4,161,415	4,161,415	4,161,415				
Other Special Funds	74,605	74,605	74,605				
Total Funds	4,236,020	4,236,020	4,236,020				

NARRATIVE 2018 BUDGET REQUEST

Jackson State University - Restricted (263-02)

Name of Agency

Annual Operating Budget for Restricted

OUT-OF-STATE TRAVEL FISCAL YEAR 2018

Jackson State University - Restricted (263-02)

Name of Agency

Note: All expenditures recorded on this form must be totaled and said total must agree with the out-of-state travel amount indicated for FY 2016 on Form Mbr-1, line 1.A.2.b.

Employee's Name

Destination

Purpose

Travel Cost Funding Source

Total Out of State Cost

FEES, PROFESSIONAL AND OTHER SERVICES

Jackson State University - Restricted (263-02)

TYPE OF FEE AND NAME OF VENDOR	Retired w/ PERS	(1) Actual Expenses FY Ending June 30, 2016	(2) Estimated Expenses FY Ending June 30, 2017	(3) Requested Expenses FY Ending June 30, 2018	Fund Source
5780 Consultant Expense Reimbursement					
5780 Consultant Expense Reimbursement/Consultant Expense					
Comp. Rate: NA	NO	85,428	85,428	85,428	Restricted
Total 5780 Consultant Expense Reimbursement		85,428	85,428	85,428	
5781 Consultant Fees					
5781 Consultant Fees/Consultant					
Comp. Rate: NA	NO	1,222,069	1,222,069	1,222,069	Restricted
Total 5781 Consultant Fees		1,222,069	1,222,069	1,222,069	
5790 Other Professional Fees and Services					
5790 Othr Professional Fees and Services/Professional					
Comp. Rate: NA	NO	642,801	642,801	642,801	Restricted
Total 5790 Other Professional Fees and Services		642,801	642,801	642,801	
5795 Pymt to Subcontract					
5795 Pymt to Subcontract/Professional					
Comp. Rate: NA	NO	752,392	752,392	752,392	Restricted
Total 5795 Pymt to Subcontract		752,392	752,392	752,392	
GRAND TOTAL		2,702,690	2,702,690	2,702,690	

VEHICLE PURCHASE DETAILS

Jackson State University - Restricted (263-02)

Name of Agency

Year Model

Person(s) Assigned To

Vehicle Purpose/Use

ReplacementFY2018Or New?Req. Cost

TOTAL VEHICLE REQUEST

VEHICLE INVENTORY AS OF JUNE 30, 2016

Jackson State University - Restricted (263-02)

Vehicle	Vehicle Description	Model	Madal	Person(s) Assigned To	Purpose/Use	Teg Number	Mileage on	Average Miles	Replacemen	nt Proposed
Туре	Vehicle Description	Year	Year Model	Person(s) Assigned To	r urpose/Use	Tag Number	6-30-2016	per Year	FY2017	FY2018

VEHICLE POOL MEMBER LIST 2018 BUDGET REQUEST

Jackson State University - Restricted (263-02)

PRIORITY OF DECISION UNITS FISCAL YEAR 2018

Jackson State University - Restricted (263-02)

Name of Agency

-

Program Decision Unit

Object

Amount

_

CAPITAL LEASES

Jackson State University - Restricted (263-02)

						Amou	int of Each Pay	yment		Т	otal of Payme	nts To Be Mad	e	
	Original	Original No. of	No. of Months	Last		A	Actual FY 201	6	Est	timated FY 20	17	Re	quested FY 20)18
VENDOR/ ITEM LEASED	Date of Lease	Months of Lease	Remaining on 6-30-16	Payment Date	Interest Rate	Principal	Interest	Total	Principal	Interest	Total	Principal	Interest	Total

Summary of 3% General Fund Program Reduction to FY 2017 Appropriated Funding by Major Object

Jackson State University - Restricted (263-02)

Major Object	FY2017 General Fund Reduction	EFFECT ON FY2017 STATE SUPPORT SPECIAL FUNDS	EFFECT ON FY2017 FEDERAL FUNDS	EFFECT ON FY2017 OTHER SPECIAL FUNDS	TOTAL 3% REDUCTIONS
SALARIES, WAGES, FRINGE					
TRAVEL					
CONTRACTUAL					
COMMODITIES					
OTHER THAN EQUIPMENT					
EQUIPMENT					
VEHICLES					
WIRELESS COMM. DEVS.					
SUBSIDIES, LOANS, ETC					
TOTALS					

BOARD OF TRUSTEES OF STATE INSTITUTIONS OF HIGHER LEARNING STATE OF MISSISSIPPI

Schedule A Salaries and Wages

Agency: Jackson State University - Restricted

	Actual Expenses			Expenses	Required for	
	FY Ei	nding	FY E	nding	FY Ending	
	30-Ju	ın-16	30-Ju	ın-17	30-Jun-18	
CURRENT POSITIONS:	FTE	Dollars	FTE	Dollars	FTE	Dollars
1100 - Exec, Admin & Managerial 1200 - Faculty	30.61	2,299,223	30.61	2,299,223	30.61	2,299,223
9 month	48.29	2,181,925	48.29	2,181,925	48.29	2,181,925
12 month	0.00	0	0.00	0	0.00	0
Other	<u>0.00</u>	<u>0</u>	<u>0.00</u>	<u>0</u>	<u>0.00</u>	<u>0</u>
Total Faculty	48.29	2,181,925	48.29	2,181,925	48.29	2,181,925
1300 - Professional Non-faculty	118.65	6,400,149	118.65	6,400,149	118.65	6,400,149
1400 - Clerical and Secretarial	33.66	282,704	33.66	282,704	33.66	282,704
1500 - Technical & Paraprofessional	18.79	231,599	18.79	231,599	18.79	231,599
1600 - Skilled Crafts	0.00	0	0.00	0	0.00	0
1700 - Services/Maintenance	0.00	0	0.00	0	0.00	0
1800 - Students	<u>0.00</u>	<u>3,282,933</u>	<u>0.00</u>	<u>3,282,933</u>	<u>0.00</u>	<u>3,282,933</u>
TOTAL	250.00	14,678,533	250.00	14,678,533	250.00	14,678,533

NEW POSITIONS REQUIRED FOR FY 2010:

^{1100 -} Exec, Admin & Managerial


1100 - EXEC, AUTIILI & Mallayellai
1200 - Faculty
9 month
12 month
Other
1300 - Professional Non-faculty
1400 - Clerical and Secretarial
1500 - Technical & Paraprofessional
1600 - Skilled Crafts


- 1700 Services/Maintenance
- 1800 Students
- TOTAL

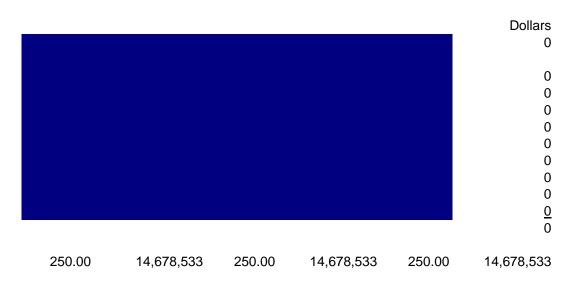
PROMOTIONS, REALIGNMENTS, RECLASSIFICATIONS FOR FY 2010:

- 1100 Exec, Admin & Managerial
- 1200 Faculty 9 month 12 month Other 1300 - Professional Non-faculty 1400 - Clerical and Secretarial 1500 - Technical & Paraprofessional 1600 - Skilled Crafts 1700 - Services/Maintenance 1800 - Students
- TOTAL

GRAND TOTAL Salaries and Wages







BOARD OF TRUSTEES OF STATE INSTITUTIONS OF HIGHER LEARNING STATE OF MISSISSIPPI

Schedule A-1 Fringe Benefits

Agency: Jackson State University - Restricted

	Actual Expenses FY Ending 30-Jun-16	Estimated Expenses FY Ending 30-Jun-17	Continuation Required for FY Ending 30-Jun-18
CURRENT POSITIONS:			
 3910 - Employees' Retirement Matching 3920 - FICA Matching 3930 - Workers' Compensation 3940 - Health Insurance Contribution 3950 - Group Life Insurance 3960 - Civil Service (Agriculture Units) 3970 - Unemployment Tax 3980 - Remission of Fees TOTAL Fringe Benefits for Continuing Employees 	$\begin{array}{r} 1,649,489\\ 801,180\\ 73,310\\ 733,106\\ 26,182\\ 0\\ 41,891\\ \underline{26,184}\\ 3,351,343\end{array}$	$\begin{array}{r} 1,649,489\\ 801,180\\ 73,310\\ 733,106\\ 26,182\\ 0\\ 41,891\\ \underline{26,184}\\ 3,351,343\end{array}$	$\begin{array}{r} 1,649,489\\ 801,180\\ 73,310\\ 733,106\\ 26,182\\ 0\\ 41,891\\ \underline{26,184}\\ 3,351,343\end{array}$
ESTIMATED FRINGE BENEFITS REQUIRED FOR NEW POSITIONS FOR FY 2010:			
 3910 - Employees' Retirement Matching 3920 - FICA Matching 3930 - Workers' Compensation 3940 - Health Insurance Contribution 3950 - Group Life Insurance 3960 - Civil Service (Agriculture Units) 3970 - Unemployment Tax 3980 - Remission of Fees TOTAL Fringe Benefits for New Positions 			0 0 0 0 0 0 0 0 0 0 0
FRINGE BENEFITS FOR PROMOTIONS, REALIGNMENTS, RECLASSIFICATIONS FOR FY 2010:			
 3910 - Employees' Retirement Matching 3920 - FICA Matching 3930 - Workers' Compensation 3940 - Health Insurance Contribution 3950 - Group Life Insurance 3960 - Civil Service (Agriculture Units) 3970 - Unemployment Tax 3980 - Remission of Fees TOTAL Fringe Benefits for Promotions, etc. 			0 0 0 0 0 0 0 0 0 0 0
GRAND TOTAL Fringe Benefits	3,351,343	3,351,343	3,351,343
SUBTOTAL SALARIES, WAGES & FRINGE BENEFITS LESS VACANCY RATE TOTAL SALARIES, WAGES & FRINGE BENEFITS	18,029,876 <u>NA</u> 18,029,876	18,029,876 <u>0</u> 18,029,876	18,029,876 <u>0</u> 18,029,876