BUDGET REQUEST FOR FISCAL YEAR ENDING JUNE 30, 2019 REVISED: 8/4/2017 12:18:51 PM

274-00

Jackson State Univ - Mississippi Urban Research Center 1400 J AGENCY ADDR	J. R. Lynch Street ESS			Dr. William Bynum, J CHIEF EXECUTIVE OF	
	Actual Expenses	Estimated Expenses	Requested For	Requested Over/(Ur	
. A. PERSONAL SERVICES	June 30,2017	June 30,2018	June 30,2019	AMOUNT	PERCENT
1. Salaries, Wages & Fringe Benefits (Base)	419,422	440,496	440,496	AMOUNT	TERCEIVI
a. Additional Compensation					
b. Proposed Vacancy Rate (Dollar Amount)					
c. Per Diem					
Total Salaries, Wages & Fringe Benefits	419,422	440,496	440,496		
2. Travel a. Travel & Subsistence (In-State)	554	535	535		
b. Travel & Subsistence (In-State)	554	555			
c. Travel & Subsistence (Out-Of-Country)					
Total Travel	554	535	535		
B. CONTRACTUAL SERVICE S (Schedule B)					
a. Tuition, Rewards & Awards	916	5 950	5 950		
b. Communications, Transportation & Utilities c. Public Information	910	5,850	5,850		
d. Rents	26,478		41,667	41,667	100.00
e. Repairs & Service					
f. Fees, Professional & Other Services					
g. Other Contractual Services					
h. Data Processing					
i. Other	27.204	5 050	47.517	41.77	
Total Contractual Services C. COMMODITIES (Schedule C)	27,394	5,850	47,517	41,667	712.26
a. Maintenance & Construction Materials & Supplies					
b. Printing & Office Supplies & Materials	2,122	1,699	1,699		
c. Equipment, Repair Parts, Supplies & Accessories					
d. Professional & Scientific Supplies & Materials					
e. Other Supplies & Materials					
Total Commodities D. CAPITAL OUTLAY	2,122	1,699	1,699		
1. Total Other Than Equipment (Schedule D-1)					
2. Equipment (Schedule D-2)					
b. Road Machinery, Farm & Other Working Equipment					
c. Office Machines, Furniture, Fixtures & Equipment					
d. IS Equipment (Data Processing & Telecommunications) e. Equipment - Lease Purchase					
f. Other Equipment					
Total Equipment (Schedule D-2)					
3. Vehicles (Schedule D-3)					
4. Wireless Comm. Devices (Schedule D-4)					
E. SUBSIDIES, LOANS & GRANTS (Schedule E)					
TOTAL EXPENDITURES	449,492	448,580	490,247	41,667	9.29
I. BUDGET TO BE FUNDED AS FOLLOWS: Cash Balance-Unencumbered					
General Fund Appropriation (Enter General Fund Lapse Below)	449,492	448,580	490,247	41,667	9.29
State Support Special Funds					
Federal Funds Other Special Funds (Specify)					
Less: Estimated Cash Available Next Fiscal Period					
TOTAL FUNDS (equals Total Expenditures above)	449,492	448,580	490,247	41,667	9.299
GENERAL FUND LAPSE	23,608				
II: PERSONNEL DATA					
Number of Positions Authorized in Appropriation Bill a.) Perm Full	6	6	6		
b.) Perm Part					
c.) T-L Full d.) T-L Part					
Average Annual Vacancy Rate (Percentage) a.) Perm Full					
b.) Perm Part					
c.) T-L Full					
d.) T-L Part					
Approved by: Marvel A. Turner Official of Board or Commission	Su	ibmitted by: Tamr	niko L. Harrison	Date : 7/24/201	7 3:58 PM

State of Mississippi

REQUEST BY FUNDING SOURCE

Page 1

Form MBR-1-01 (2015)

Specify Funding Same	FY 2017	% of	% of	FY 2018	% of	% of	FY 2019	% of	% of
Specify Funding Sources As Shown Below	Actual Amount	Line Item	Total Budget	Estimated Amount	Line Item	Total Budget	Requested Amount	Line Item	Total Budget
General State Support Special (Specify)	419,422	100.00		440,496	100.00		440,496	100.00	
2. Budget Contingency Fund			-			-			
3. Education Enhancement Fund			-			-			1
4. Health Care Expendable Fund			-			-			1
5. Tobacco Control Fund			-			-			-
6. Capital Expense Fund			-			-			-
7. Working Cash Stabilization Reserve Fund			_			-			
0 E 1 1			-						-
8. Federal Other Special (Specify) 9.						-			
10.			-			-			1
11.						-			
12.						-			
Total Salaries	419,422		93.31%	440,496		98.20%	440,496		89.85
	,		75.5170	,		90.2070			07.00
1. General State Support Special (Specify)	554	100.00		535	100.00		535	100.00	
2. Budget Contingency Fund						-			
3. Education Enhancement Fund			-						1
4. Health Care Expendable Fund			-			-			
5. Tobacco Control Fund			-			-			
6. Capital Expense Fund			-			-			
7. Working Cash Stabilization Reserve Fund			-			-			
0 E I I			-						1
8. Federal Other Special (Specify) 9.						-			
10.						-			
11.						-			
12.			-			-			
Total Travel	554		0.12%	535		0.12%	535		0.11
									0111
1. General State Support Special (Specify)	27,394	100.00		5,850	100.00		47,517	100.00	
2. Budget Contingency Fund									1
3. Education Enhancement Fund									1
4. Health Care Expendable Fund									
5. Tobacco Control Fund									
6. Capital Expense Fund									
7. Working Cash Stabilization Reserve Fund									
8. Federal Other Special (Specify)			-						
9.									1
10.									
11.									
12.									1
Total Contractual	27,394		6.09%	5,850		1.30%	47,517		9.6
1. General	2,122	100.00		1,699	100.00		1,699	100.00	
State Support Special (Specify)	2,122	100.00		1,099	100.00		1,079	100.00	
2. Budget Contingency Fund									
3. Education Enhancement Fund									
4. Health Care Expendable Fund									
5. Tobacco Control Fund									
6. Capital Expense Fund									
7. Working Cash Stabilization Reserve Fund					-				
8. Federal Other Special (Specify)									
9.									
10.									
11.									
12.									

State of Mississippi

REQUEST BY FUNDING SOURCE

Page 2

Form MBR-1-01 (2015)

Name of Agency : Jackson State Univ - Mississippi Urban R	esearch Center								
Specify Funding Sources As Shown Below	FY 2017 Actual Amount	% of Line Item	% of Total Budget	FY 2018 Estimated Amount	% of Line Item	% of Total Budget	FY 2019 Requested Amount	% of Line Item	% of Total Budget
1. General									
State Support Special (Specify) 2. Budget Contingency Fund			-						-
3. Education Enhancement Fund		-	-						-
4. Health Care Expendable Fund		_	-					_	-
5. Tobacco Control Fund			-			-			-
6. Capital Expense Fund			-						-
7. Working Cash Stabilization Reserve Fund			-						-
8. Federal Other Special (Specify)			-			1			-
9.						1			-
10.						1			-
11.						1			-
12.						1			-
Total Capital Other Than Equipment									
1. General									
State Support Special (Specify)		-				4 -		-	_
2. Budget Contingency Fund									_
3. Education Enhancement Fund						-			_
4. Health Care Expendable Fund						-			_
5. Tobacco Control Fund						-			_
6. Capital Expense Fund									_
7. Working Cash Stabilization Reserve Fund		_				4			_
8. Federal Other Special (Specify) 9.									-
9. 10.						-			-
11.			-						-
12.			-						-
Total Capital Equipment									
1. General State Support Special (Specify)									
2. Budget Contingency Fund									
3. Education Enhancement Fund									
4. Health Care Expendable Fund									
5. Tobacco Control Fund									
6. Capital Expense Fund									
7. Working Cash Stabilization Reserve Fund									
8. Federal Other Special (Specify)									
9.						4			_
10.		_				-		_	_
11.		_				-			_
12.									
Total Vehicles									
1. General State Support Special (Specify)									
2. Budget Contingency Fund			-			-			-
3. Education Enhancement Fund									
4. Health Care Expendable Fund									
5. Tobacco Control Fund									
6. Capital Expense Fund					_				
7. Working Cash Stabilization Reserve Fund									
8. Federal Other Special (Specify)									
9.									
<i>.</i>					1				
10.									
			-						
10.			-			-			

State of Mississippi

REQUEST BY FUNDING SOURCE

Page 3

Form MBR-1-01 (2015)

Specify Funding Sources As Shown Below	FY 2017 Actual Amount	% of Line Item	% of Total Budget	FY 2018 Estimated Amount	% of Line Item	% of Total Budget	FY 2019 Requested Amount	% of Line Item	% of Total Budget
1. General									
State Support Special (Specify) 2. Budget Contingency Fund						-			-
3. Education Enhancement Fund						1			-
4. Health Care Expendable Fund			-			1			1
5. Tobacco Control Fund									1
6. Capital Expense Fund						-			1
7. Working Cash Stabilization Reserve Fund									1
8. Federal Other Special (Specify)]
9.									
10.									
11.									
12.									
Total Subsidies									
General State Support Special (Specify)	449,492	100.00		448,580	100.00		490,247	100.00	
2. Budget Contingency Fund									
3. Education Enhancement Fund									
4. Health Care Expendable Fund									
5. Tobacco Control Fund									
6. Capital Expense Fund									
7. Working Cash Stabilization Reserve Fund									
8. Federal Other Special (Specify)									
9.						-			
10.						-			
11.									
12.									
TOTAL	449,492		100.00%	448,580		100.00%	490,247		100.00%

Jackson State Univ - Mississippi Urban Research Center (274-00)

Name of Agency

S. STATE SUPPORT SPECIAL FUNDS		(1) Actual Revenues	(2) Estimated Revenues	(3) Requested Revenues
Source (Fund Number)	Detailed Description of Source	FY 2017	FY 2018	FY 2019
Budget Contingency Fund	BCF - Budget Contingency			
Education Enhancement Fund	EEF - Education Enhancement Fund			
Health Care Expendable Fund	HCEF - Health Care Expendable Fund			
Tobacco Control Fund	TCF - Tobacco Control Fund			
Capital Expense Fund	CEF - Capital Expense Fund			
Working Cash Stabilization Reserve Fund	WCSRF - Working Cash Stabilization Reserve Fund			
	State Support Special Fund TOTAL			
STATE SUPPORT SPECIAL FUND LAP	SE			1

A. FEDERAL FUNDS *		Percentage Match Requirement	(1) Actual Revenues	(2) Estimated Revenues	(3) Requested Revenues
Source (Fund Number)	Detailed Description of Source	FY 2018 FY 2019	FY 2017	FY 2018	FY 2019
	Cash Balance-Unencumbered				
	Federal Fund TOTAL				

B. OTHER SPECIAL FUNDS (NON-FED'L) Source (Fund Number)	Detailed Description of Source	(1) Actual Revenues FY 2017	(2) Estimated Revenues FY 2018	(3) Requested Revenues FY 2019
	Cash Balance-Unencumbered			
	Other Special Fund TOTAL			

SECTIONS S + A + B TOTAL

C. TREASURY FUND/BANK ACCOUNTS *			(1) Reconciled	(2)	(3)
	Fund/Account		Balance	Balance	Balance
Name of Fund/Account	Number	Name of Bank (If Applicable)	as of 6/30/17	as of 6/30/18	as of 6/30/19

* Any non-federal funds that have restricted uses must be identified and narrative of restrictions attached.

NARRATIVE OF SPECIAL FUNDS DETAIL AND TREASURY FUND/BANK ACCOUNTS

Jackson State Univ - Mississippi Urban Research Center (274-00)

Jackson State Univ - Mississippi Urban Research Center (274-00)

Name of Agency

SUMMARY OF ALL PROGRAMS

Program

			FY 2017 Actual		
	(1)	(2)	(3)	(4)	(5)
	General	State Support Special	Federal	Other Special	Total
Salaries,Wages & Fringe	419,422				419,422
Travel	554				554
Contractual Services	27,394				27,394
Commodities	2,122				2,122
Other Than Equipment					
Equipment					
Vehicles					
Wireless Communication Devices					
Subsidies, Loans & Grants					
Total	449,492				449,492
No. of Positions (FTE)	5.50				5.50

			FY 2018 Estimated		
-	(6)	(7)	(8)	(9)	(10)
	General	State Support Special	Federal	Other Special	Total
Salaries,Wages & Fringe	440,496				440,496
Travel	535				535
Contractual Services	5,850				5,850
Commodities	1,699				1,699
Other Than Equipment					
Equipment					
Vehicles					
Wireless Communication Devices					
Subsidies, Loans & Grants					
Total	448,580				448,580
No. of Positions (FTE)	5.50				5.50

		FY 2019 Incr	ease/Decrease for C	ontinuation	
	(11)	(12)	(13)	(14)	(15)
	General	State Support Special	Federal	Other Special	Total
Salaries,Wages & Fringe					
Travel					
Contractual Services	41,667				41,667
Commodities					
Other Than Equipment					
Equipment					
Vehicles					
Wireless Communication Devices					
Subsidies, Loans & Grants					
Total	41,667				41,667
No. of Positions (FTE)					

Note: FY2019 Total Request = FY2018 Estimated + FY2019 Incr(Decr) for Continuation + FY2019 Expansion/Reduction of Existing Activities + FY2019 New Activities.

Jackson State Univ - Mississippi Urban Research Center (274-00)

Name of Agency

SUMMARY OF ALL PROGRAMS

Name of Agency				F	Program		
	FY 2019 Expansion/Reduction of Existing Activities						
	(16)	(17)	(18)	(19)	(20)		
	General	State Support Special	Federal	Other Special	Total		
Salaries,Wages & Fringe							
Travel							
Contractual Services							
Commodities							
Other Than Equipment							
Equipment							
Vehicles							
Wireless Communication Devices							
Subsidies, Loans & Grants							
Total							
No. of Positions (FTE)							

	FY 2019 New Activities (*)						
	(21)	(22)	(23)	(24)	(25)		
	General	State Support Special	Federal	Other Special	Total		
Salaries,Wages & Fringe							
Travel							
Contractual Services							
Commodities							
Other Than Equipment							
Equipment							
Vehicles							
Wireless Communication Devices							
Subsidies, Loans & Grants							
Total							
No. of Positions (FTE)							

	FY 2019 Total Request					
	(26)	(27)	(28)	(29)	(30)	
	General	State Support Special	Federal	Other Special	Total	
Salaries,Wages & Fringe	440,496				440,496	
Travel	535				535	
Contractual Services	47,517				47,517	
Commodities	1,699				1,699	
Other Than Equipment						
Equipment						
Vehicles						
Wireless Communication Devices						
Subsidies, Loans & Grants						
Total	490,247				490,247	
No. of Positions (FTE)	5.50				5.50	

SUMMARY OF PROGRAMS FORM MBR-1-03sum

Jackson State Univ - Mississippi Urban Research Center (274-00)

Name of Agency

FUNDING REQUESTED FISCAL YEAR 2019

	PROGRAM	GENERAL	ST. SUPP. SPECIAL	FEDERAL	OTHER SPECIAL	TOTAL
1.	Research	490,247				490,247
	Summary of All Programs	490,247				490,247

Program 1 of 1

Jackson State Univ - Mississippi Urban Research Center (274-00)

Name of Agency

Research

Program

	FY 2017 Actual						
	(1)	(2)	(3)	(4)	(5)		
	General	State Support Special	Federal	Other Special	Total		
Salaries,Wages & Fringe	419,422				419,422		
Travel	554				554		
Contractual Services	27,394				27,394		
Commodities	2,122				2,122		
Other Than Equipment							
Equipment							
Vehicles							
Wireless Communication Devices							
Subsidies, Loans & Grants							
Total	449,492				449,492		
No. of Positions (FTE)	5.50				5.50		

	FY 2018 Estimated					
	(6)	(7)	(8)	(9)	(10)	
	General	State Support Special	Federal	Other Special	Total	
Salaries,Wages & Fringe	440,496				440,496	
Travel	535				535	
Contractual Services	5,850				5,850	
Commodities	1,699				1,699	
Other Than Equipment						
Equipment						
Vehicles						
Wireless Communication Devices						
Subsidies, Loans & Grants						
Total	448,580				448,580	
No. of Positions (FTE)	5.50				5.50	

	FY 2019 Increase/Decrease for Continuation						
	(11)	(12)	(13)	(14)	(15)		
	General	State Support Special	Federal	Other Special	Total		
Salaries,Wages & Fringe							
Travel							
Contractual Services	41,667				41,667		
Commodities							
Other Than Equipment							
Equipment							
Vehicles							
Wireless Communication Devices							
Subsidies, Loans & Grants							
Total	41,667				41,667		
No. of Positions (FTE)							

Note: FY2019 Total Request = FY2018 Estimated + FY2019 Incr(Decr) for Continuation + FY2019 Expansion/Reduction of Existing Activities + FY2019 New Activities.

Program 1 of 1

Jackson State Univ - Mississippi Urban Research Center (274-00)

Name of Agency

Research Program

	FY 2019 Expansion/Reduction of Existing Activities						
	(16)	(17)	(18)	(19)	(20)		
	General	State Support Special	Federal	Other Special	Total		
Salaries,Wages & Fringe							
Travel							
Contractual Services							
Commodities							
Other Than Equipment							
Equipment							
Vehicles							
Wireless Communication Devices							
Subsidies, Loans & Grants							
Total							
No. of Positions (FTE)							

	FY 2019 New Activities (*)					
	(21)	(22)	(23)	(24)	(25)	
	General	State Support Special	Federal	Other Special	Total	
Salaries, Wages & Fringe						
Travel						
Contractual Services						
Commodities						
Other Than Equipment						
Equipment						
Vehicles						
Wireless Communication Devices						
Subsidies, Loans & Grants						
Total						
No. of Positions (FTE)						

	FY 2019 Total Request					
-	(26)	(27)	(28)	(29)	(30)	
	General	State Support Special	Federal	Other Special	Total	
Salaries,Wages & Fringe	440,496				440,496	
Travel	535				535	
Contractual Services	47,517				47,517	
Commodities	1,699				1,699	
Other Than Equipment						
Equipment						
Vehicles						
Wireless Communication Devices						
Subsidies, Loans & Grants						
Total	490,247				490,247	
No. of Positions (FTE)	5.50				5.50	

Note: FY2019 Total Request = FY2018 Estimated + FY2019 Incr(Decr) for Continuation + FY2019 Expansion/Reduction of Existing Activities + FY2019 New Activities.

1 - Research

Jackson State Univ - Mississippi Urban Research Center

Jackson State Univ - Mis	sissippi Orban i	Kesearch Center						I - Research
Name of Agency]	Program Name
	А	В	С	D	Е	F		
	FY 2018	Escalations By	Non-Recurring	Recovery FY	Total Funding	FY 2019 Total		
EXPENDITURES	Appropriated	DFA	Items	2016	Change	Request		
SALARIES	440,496					440,496		
GENERAL	440,496					440,496		
ST. SUP. SPECIAL								
FEDERAL								
OTHER								
TRAVEL	535					535		
GENERAL	535					535		
ST. SUP.SPECIAL								
FEDERAL								
OTHER								
CONTRACTUAL	5,850			41,667	41,667	47,517		
GENERAL	5,850			41,667	41,667	47,517		
ST. SUP. SPECIAL	- ,			,	,			
FEDERAL								
OTHER								
COMMODITIES	1,699					1,699		
GENERAL	1,699					1,699		
ST. SUP. SPECIAL	1,077					1,077		
FEDERAL								
OTHER								
CAPTITAL-OTE								
GENERAL								
ST. SUP. SPECIAL								
FEDERAL								
OTHER								
EQUIPMENT								
GENERAL								
ST. SUP. SPECIAL								
FEDERAL								
OTHER								
VEHICLES								
GENERAL								
ST. SUP. SPECIAL								
FEDERAL								
OTHER								
WIRELESS DEV								
GENERAL								
ST. SUP. SPECIAL								
FEDERAL								
OTHER								
SUBSIDIES								
GENERAL								
ST. SUP. SPECIAL			-					
FEDERAL			-					
OTHER	449.590			41.667	41.667	400.247		
TOTAL	448,580			41,667	41,667	490,247		
FUNDING								
GENERAL FUNDS	448,580			41,667	41,667	490,247		
ST. SUP .SPCL FUNDS				.1,007	.1,007			
FEDERAL FUNDS								
OTHER SP. FUNDS								
TOTAL	110 500		1	A1 667	A1 607	400.247		
IUIAL	448,580		1	41,667	41,667	490,247		I
POSITIONS								
	5.50					5.50		
GENERAL FTE	2.50					5.50		
ST. SUP. SPCL. FTE			-					
FEDERAL FTE								
OTHER SP. FTE								
TOTAL	5.50					5.50		
PRIORITY LEVEL :								
INIONITI LEVEL ;				1				,

1

PROGRAM NARRATIVE

Program Data Collected in Accordance with the Mississippi Performance Budget and Strategic Planning Act of 1994 (To Accompany Form MBR-1-03)

Jackson State Univ - Mississippi Urban Research Center

Name of Agency

1 - Research

Program Name

I. Program Description: {Description}

II. Program Objective: {Objective}

III. Current program activities as supported by the funding in Columns 6-15 (FY 2018 & FY 2019Increase/Decrease for continuations) of MBR-1-03 and designated Budget Unit Decisions columns of MBR-1-03-A:

(D) Recovery FY 2016 Appropriations: Recovery FY 2016 Appropriations

Elements of Quality Program Design

For the Evaluation of Requests to Fund New Programs or New Activity in an Existing Program (To Accompany Form MBR-1-03A)

PROGRAM PERFORMANCE INDICATORS AND MEASURES

Program Data Collected in Accordance with the Mississippi Performance Budget and Strategic Planning Act of 1994

Jackson State Univ - Mississippi Urban Research Center (274-00)	1 - Research
Name of Agency	PROGRAM NAME

PROGRAM OUTPUTS: (This is the measure of the process necessary to carry on the goals and objectives of this program. This is the volume produced, i.e., how many people served, how many documents generated.)

	FY 2017 APPRO	FY 2017 ACTUAL	FY 2018 ESTIMATED	FY 2019 PROJECTED
1 Documents Generated	25.00	25.00	25.00	25.00
2 People Served	11,000.00	11,000.00	11,000.00	11,000.00
3 External Funds	10.00	10.00	10.00	10.00
4 Workshops/Conferences	35.00	35.00	35.00	35.00
5 Research Resources Development Investigation	10.00	10.00	10.00	10.00

PROGRAM EFFICIENCIES: (This is the measure of the cost, unit cost or productivity associated with a given outcome or output. This measure indicates linkage between services and funding, i.e., cost per investigation, cost per student or number of days to complete investigation.)

	FY 2017 APPRO	FY 2017 ACTUAL	FY 2018 ESTIMATED	FY 2019 PROJECTED
1 Workshops/Conferences	8.00	8.00	8.00	8.00
2 External Funding	2,000,000.00	2,000,000.00	2,000,000.00	2,000,000.00
3 People Served	90.00	90.00	90.00	90.00
4 Documents	18,000.00	18,000.00	18,000.00	18,000.00

PROGRAM OUTCOMES: (This is the measure of the quality or effectiveness of the services provided by this program. This measure provides an assessment of the actual impact or public benefit of your agency's actions. This is the results produced, i.e., increased customer satisfaction by x% within a 12-month period, reduce the number of traffic fatalities due to drunk drivers within a 12-month period.

	FY 2017 APPRO	FY 2017 ACTUAL	FY 2018 ESTIMATED	FY 2019 PROJECTED
1 Increase research productivity	30.00	30.00	30.00	30.00
2 Increase funding mixes for research & community based activities	1,400,000.00	1,400,000.00	1,400,000.00	1,400,000.00
3 Increased constituent number/service satisfaction	11,000.00	11,000.00	11,000.00	11,000.00

Form MBR1-03PC PROGRAM 3% GENERAL FUND REDUCTION AND NARRATIVE EXPLANATION

Jackson State Univ - Mississippi Urban Research Center (274-00)

		Fi	Fiscal Year 2018 Funding				
		Total Funds Reduced Amount Reduced Funding Amount		FY 2018 GF PERCENT REDUCED			
Program Na	ame: (1) Research						
	General	448,580	(13,457)	435,123	(3.00%		
	State Support Special						
	Federal						
	Other Special						
	TOTAL	448,580	(13,457)	435,123			

A 3% general fund reduction of salaries will impair the Institution's ability to expose faculty and staff to research opportunities.

Program Name: (99) Summary of All Programs						
	General	448,580	(13,457)	435,123	(3.00%)	
	State Support Special					
	Federal					
	Other Special					
	TOTAL	448,580	(13,457)	435,123		

BOARD OF TRUSTEES OF STATE INSTITUTIONS OF HIGHER LEARNING MEMBERS

Jackson State Univ - Mississippi Urban Research Center (274-00) Name of Agency

A. Explain Rate and manner in which board members are reimbursed:

Board members are reimbursed through the Institution of Higher Learning System Administration budget with a per diem of \$40 plus expenses.

B. Estimated number of meetings FY 2018:

12 (Twelve)

C. Names of Members	City, Town, Residence	Appointed By	Date of Appointment	Length of Term
1. Mr. Alan W. Perry	Jackson, MS	Barbour	5-8-2008	10 years
2. Ms. Christine L. Pickering	Biloxi, MS	Barbour	5-8-2008	10 years
3. Mr. C.D. Smith, Jr.	Meridian, MS	Barbour	5-8-2008	10 years
4. Dr. Douglas W. Rouse	Hattiesburg, MS	Barbour	5-8-2008	10 years
5. Justice Ann H. Lamar	Senatobia, MS	Bryant	2-8-2017	4 years
6. Dr. Bradford J. Dye, III	Oxford, MS	Bryant	5-8-2012	9 years
7. Mr. Shane Hooper	Tupelo, MS	Bryant	5-8-2012	9 years
8. Mr. Hal Parker	Bolton, MS	Bryant	5-8-2012	9 years
9. Mr. Tom Duff	Hattiesburg, MS	Bryant	5-8-2015	9 years
10. Dr. Alfred E. McNair, Jr.	Gautier, MS	Bryant	5-8-2015	9 years
11. Mr. Chip Morgan	Leland, MS	Bryant	5-8-2015	9 years
12. Dr. J. Walt Starr	Columbus, MS	Bryant	5-8-2015	9 years

Identify Statutory Authority (Code Section or Executive Order Number)*

Constitutional Amendment 213A of the Constitution of the State of Mississippi.

*If Executive Order, please attach copy.

SCHEDULE B CONTRACTUAL SERVICES

Jackson State Univ - Mississippi Urban Research Center (274-00)

Other Special Funds

Total Funds

Name of Agency			
MINOR OBJECT OF EXPENDITURE	(1) Actual Expenses FY Ending June 30, 2017	(2) Estimated Expenses FY Ending June 30, 2018	(3) Requested for FY Ending June 30, 2019
B. Transportation & Utilities (61100xxx-61200xxx)			
5210 Postage, Box Rental	223	1,350	1,350
5220 Telephone Basic Line	119	2,500	2,500
5230 Telephone Long Distance	574	2,000	2,000
Total	916	5,850	5,850
D. Rents (61400xxx-61490xxx)			
5510 Building and Floor Space	26,478		41,667
Total	26,478		41,667
Grand Total			
(Enter on Line 1-B of Form MBR-1)	27,394	5,850	47,517
Funding Summary:			
General Funds	27,394	5,850	47,517
State Support Special Funds			
Federal Funds			

27,394

5,850

47,517

Jackson State Univ - Mississippi Urban Research Center (274-00)

MINOR OBJECT OF EXPENDITURE	(1)	(2)	(3)
	Actual Expenses	Estimated Expenses	Requested for
	FY Ending	FY Ending	FY Ending
	June 30, 2017	June 30, 2018	June 30, 2019

3. Printing & Office Supplies & Materials (62010xxx, 62085xxx, 62100xxx, 62125xxx, 62400xxx)						
6110 Printing and Binding	2,087	377	377			
6130 Office Supplies and Material	35	1,322	1,322			
Total	2,122	1,699	1,699			
Grand Total						
(Enter on Line 1-C of Form MBR-1)	2,122	1,699	1,699			
Funding Summary:						
General Funds	2,122	1,699	1,699			
State Support Special Funds						
Federal Funds						
Other Special Funds						
Total Funds	2,122	1,699	1,699			

SCHEDULE D-1 CAPITAL OUTLAY OTHER THAN EQUIPMENT

Jackson State Univ - Mississippi Urban Research Center (274-00)

Name	of	Agency
------	----	--------

MINOR OBJECT OF EXPENDITURE	(1) Actual Expenses FY Ending June 30, 2017	(2) Estimated Expenses FY Ending June 30, 2018	(3) Requested for FY Ending June 30, 2019
Grand Total			
(Enter on Line 1-D-1 of Form MBR-1)			
Funding Summary:			
General Funds			
State Support Special Funds			
Federal Funds			
Other Special Funds			
Total Funds			

SCHEDULE D-2 CAPITAL OUTLAY EQUIPMENT

Jackson State Univ - Mississippi Urban Research Center (274-00)

		Act. FY Ending June 30, 2017		Est. FY Ending June 30, 2018		Ending June 30, 2019
EQUIPMENT BY ITEM	No. of Units	Total Cost	No. of Units	Total Cost	No. of Units	Total Cost
Grand Total						
(Enter on Line 1-D-2 of Form MBR-1)						
Funding Summary:						
General Funds						
State Support Special Funds						
Federal Funds						
Other Special Funds						
Total Funds						

SCHEDULE D-3 PASSENGER/WORK VEHICLES

Jackson State Univ - Mississippi Urban Research Center (274-00)

	Vehicle	Act. FY	Y Ending June 30, 2017	Est. FY	Ending June 30, 2018	Req. FY Ending June 30, 2019	
MINOR OBJECT OF EXPENDITURE	Inventory June 30, 2017	No. of Units Total Cost		No. of Units Total Cost		No. of Units Total Cost	
GRAND TOTAL							
(Enter on Line 1-D-3 of Form MBR-1)							
Funding Summary:							
General Funds							
State Support Special Funds							

Total Funds		
Other Special Funds		
Federal Funds		
State Support Special Funds		

SCHEDULE D-4 WIRELESS COMMUNICATION DEVICES

Jackson State Univ - Mississippi Urban Research Center (274-00)

	Device	Act. FY	Ending June 30, 2017	Est. FY	Ending June 30, 2018	Req. FY	Ending June 30, 2019
MINOR OBJECT OF EXPENDITURE	Inventory June 30, 2017	No. of Devices	Actual Cost	No. of Devices	Estimated Cost	No. of Devices	Requested Cost

Grand Total		
(Enter on Line 1-D-4 of Form MBR-1)		
Funding Summary:		
General Funds		
State Support Special Funds		
Federal Funds		
Other Special Funds		
Total Funds		

SCHEDULE E SUBSIDIES, LOANS & GRANTS

Jackson State Univ - Mississippi Urban Research Center (274-00)

MINOR OBJECT OF EXPENDITURE	(1) Actual Expenses FY Ending June 30, 2017	(2) Estimated Expenses FY Ending June 30, 2018	(3) Requested for FY Ending June 30, 2019
Grand Total (Enter on Line 1-E of Form MBR-1)			
Funding Summary:			
General Funds			
State Support Special Funds			
Federal Funds			
Other Special Funds			
Total Funds			

NARRATIVE 2019 BUDGET REQUEST

Jackson State Univ - Mississippi Urban Research Center (274-00)

Name of Agency

The budget is submitted to support continuing research, workshops, and conferences on issues of community concerns and needs. Funds are included to provide professional consultants that bring current, and emerging issues to the MURC programs.

OUT-OF-STATE TRAVEL FISCAL YEAR 2019

Jackson State Univ - Mississippi Urban Research Center (274-00)

Name of Agency

Note: All expenditures recorded on this form must be totaled and said total must agree with the out-of-state travel amount indicated for FY 2017 on Form Mbr-1, line 1.A.2.b.

Employee's Name

Destination

Purpose

Travel Cost Funding Source

Total Out of State Cost

Jackson State Univ - Mississippi Urban Research Center (274-00)

TYPE OF FEE AND NAME OF VENDOR	Retired w/ PERS	(1) Actual Expenses FY Ending June 30, 2017	(2) Estimated Expenses FY Ending June 30, 2018	(3) Requested Expenses FY Ending June 30, 2019	Fund Source
GRAND TOTAL	· · · ·		-	-]

VEHICLE PURCHASE DETAILS

Jackson State Univ - Mississippi Urban Research Center (274-00)

Name of Agency

Year Model

Person(s) Assigned To

Vehicle Purpose/Use

Replacement Or New? FY2019 Req. Cost

TOTAL VEHICLE REQUEST

REVISED: 8/4/2017 12:18:55 PM

VEHICLE INVENTORY AS OF JUNE 30, 2017

Jackson State Univ - Mississippi Urban Research Center (274-00)

Vehicle	Vahiala Decominition	Model	Model	Demon(c) Assigned To	Durm age/Lies	Tag Number	Mileage on	Average Miles	Replacemen	nt Proposed
Туре	Vehicle Description	Year	Widder	Person(s) Assigned To	Purpose/Use	Tag Number	6-30-2017	per Year	FY2018	FY2019

VEHICLE POOL MEMBER LIST 2019 BUDGET REQUEST

Jackson State Univ - Mississippi Urban Research Center (274-00)

PRIORITY OF DECISION UNITS

Amount

FISCAL YEAR 2019

Jackson State Univ	- Mississinni	Urban Research	Center (274-00)
Juckson State Only	mississippi	orban Research	(27 + 00)

Name of Agency

Decision Unit Object Program

Priority #1

Program # 1: Research

Recovery FY 2016 Appropriations

Contractual	41,667
Totals	41,667
General Funds	41,667

CAPITAL LEASES

Jackson State Univ - Mississippi Urban Research Center (274-00)

						Amou	nt of Each Pay	yment		Т	otal of Payme	nts To Be Mad	e	
	Original	Original No. of	No. of Months	Last		A	ctual FY 201	7	Est	timated FY 20	18	Re	quested FY 20	19
VENDOR/ ITEM LEASED	Date of Lease	Months of Lease	Remaining on 6-30-17	Payment Date	Interest Rate	Principal	Interest	Total	Principal	Interest	Total	Principal	Interest	Total

Summary of 3% General Fund Program Reduction to FY 2018 Appropriated Funding by Major Object

Jackson State Univ - Mississippi Urban Research Center (274-00)

Major Object	FY2018 General Fund Reduction	EFFECT ON FY2018 STATE SUPPORT SPECIAL FUNDS	EFFECT ON FY2018 FEDERAL FUNDS	EFFECT ON FY2018 OTHER SPECIAL FUNDS	TOTAL 3% REDUCTIONS
SALARIES, WAGES, FRINGE	(13,457)				(13,457)
TRAVEL					
CONTRACTUAL					
COMMODITIES					
OTHER THAN EQUIPMENT					
EQUIPMENT					
VEHICLES					
WIRELESS COMM. DEVS.					
SUBSIDIES, LOANS, ETC					
TOTALS	(13,457)				(13,457)

BOARD OF TRUSTEES OF STATE INSTITUTIONS OF HIGHER LEARNING STATE OF MISSISSIPPI

Schedule A

Salaries and Wages

Agency: Jackson State University - MURC

	Actual Expenses		Estimated Expenses		Required for	
	FY Ending		FY Ending		FY Ending	
	30-Jun-17		30-Jun-18		30-Jun-19	
CURRENT POSITIONS:	FTE	Dollars	FTE	Dollars	FTE	Dollars
1100 - Exec, Admin & Managerial 1200 - Faculty	2.00	99,024	2.00	113,415	2.00	113,415
9 month	0.00	0	0.00	0	0.00	0
12 month	0.00	0	0.00	0	0.00	0
Other	0.00	<u>0</u>	<u>0.00</u>	<u>0</u>	0.00	<u>0</u>
Total Faculty	0.00	0	0.00	0	0.00	0
1300 - Professional Non-faculty	3.50	221,669	3.50	220,294	3.50	220,294
1400 - Clerical and Secretarial	0.00	0	0.00	0	0.00	0
1500 - Technical & Paraprofessional	0.00	0	0.00	0	0.00	0
1600 - Skilled Crafts	0.00	0	0.00	0	0.00	0
1700 - Services/Maintenance	0.00	0	0.00	0	0.00	0
1800 - Students	0.00	<u>0</u>	0.00	<u>0</u>	0.00	<u>0</u>
TOTAL	5.50	320,693	5.50	333,709	5.50	333,709

NEW POSITIONS REQUIRED FOR FY 2010:

1100 - Exec, Admin & Managerial

1200	 Faculty
	9 month





- 1600 Skilled Crafts
- 1700 Services/Maintenance
- 1800 Students
- TOTAL

PROMOTIONS, REALIGNMENTS,

- **RECLASSIFICATIONS FOR FY 2010:** 1100 - Exec, Admin & Managerial 1200 - Faculty 9 month 12 month Other 1300 - Professional Non-faculty 1400 - Clerical and Secretarial 1500 - Technical & Paraprofessional
- 1600 Skilled Crafts
- 1700 Services/Maintenance
- 1800 Students TOTAL

GRAND TOTAL Salaries and Wages





0.00

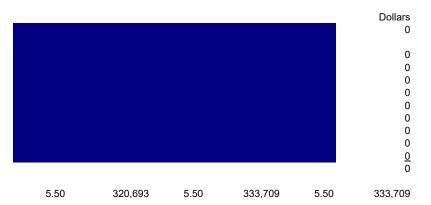
0.00

0.00

0.00

0.00

0.00



BOARD OF TRUSTEES OF STATE INSTITUTIONS OF HIGHER LEARNING STATE OF MISSISSIPPI

Schedule A-1 Fringe Benefits

Agency: Jackson State University - MURC

	Actual Expenses FY Ending 30-Jun-17	Estimated Expenses FY Ending 30-Jun-18	Continuation Required for FY Ending 30-Jun-19
CURRENT POSITIONS:			
 3910 - Employees' Retirement Matching 3920 - FICA Matching 3930 - Workers' Compensation 3940 - Health Insurance Contribution 3950 - Group Life Insurance 3960 - Civil Service (Agriculture Units) 3970 - Unemployment Tax 3980 - Remission of Fees TOTAL Fringe Benefits for Continuing Employees 	48,593 23,602 2,160 21,597 772 0 1,234 <u>772</u> 98,729	52,559 25,529 2,336 23,360 834 0 1,335 <u>834</u> 106,787	52,559 25,529 2,336 23,360 834 0 1,335 <u>834</u> 106,787
ESTIMATED FRINGE BENEFITS REQUIRED FOR NEW POSITIONS FOR FY 2010:			
 3910 - Employees' Retirement Matching 3920 - FICA Matching 3930 - Workers' Compensation 3940 - Health Insurance Contribution 3950 - Group Life Insurance 3960 - Civil Service (Agriculture Units) 3970 - Unemployment Tax 3980 - Remission of Fees TOTAL Fringe Benefits for New Positions 			0 0 0 0 0 0 0 0 0 0 0
FRINGE BENEFITS FOR PROMOTIONS, REALIGNMENTS, RECLASSIFICATIONS FOR FY 2010:			
 3910 - Employees' Retirement Matching 3920 - FICA Matching 3930 - Workers' Compensation 3940 - Health Insurance Contribution 3950 - Group Life Insurance 3960 - Civil Service (Agriculture Units) 3970 - Unemployment Tax 3980 - Remission of Fees TOTAL Fringe Benefits for Promotions, etc. 			0 0 0 0 0 0 0 0 0 0 0
GRAND TOTAL Fringe Benefits	98,729	106,787	106,787
SUBTOTAL SALARIES, WAGES & FRINGE BENEFITS LESS VACANCY RATE TOTAL SALARIES, WAGES & FRINGE BENEFITS	419,422 <u>NA</u> 419,422	440,496 <u>0</u> 440,496	440,496 <u>0</u> 440,496

Agency Revenue Source Report - FY17 Data As Required by HB 831, 2015 Legislative Session And SB 2387, 2016 Legislative Session

Agency Name	Jackson State University - MURC		
Budget Year	FY2017		
budget real	112017		
State Support Sources	Amount Received		
General Funds	473,100		
State Support Special Funds	Amount Received		
Education Enhancement Funds	-		
Health Care Expendable Funds			
Tobacco Control Funds			
Capital Expense Funds	-		
Budget Contingency Funds			
Working Cash Stabilization Reserve Funds			
Special Funds	Amount Received		
Ayers	-		
Sample Special Fund #2			
Add Rows for Additional Special Funds List all Federal Funds at its most specific level	, such as an office or division, not the fede	eral department.	
Federal Funds	Amount Received	Action or results promised in order to receive funds	
Sample Federal Fund #1		Fund Summary should be availble October 1, 2017	
Sample Federal Fund #2			
Description of any Maintenance of Effort agree	eements entered into with any		
federal agency or subdivision thereof			

Add Rows for Additional Special Funds <u>Revenue from Tax, Fine or Fee Assessed</u> Sample Tax, Fine, Fee #1 *Copy Entire Section to Add New Item*

Amount Assessed

Amount Collected

Authority to Collect Method of Determining Assessment Method of Collection Amt. & Purpose for which Expendec Amount

Amount Transferred to General Fund Authority for Transfer to General Fund Amount Transferred to Another Entity Authority for Transfer to Other Entity Name of Other Entity Fiscal Year-Ending Balance

N/A

Fund Summary should be availble October 1, 2017 Board Policy #702.03, Approval of Tuition, Fees and other student charges

Purpose

Fund Summary should be availble October 1, 2017

